

### **EXTERIOR PRODUCTS FOR YOUR HOME**

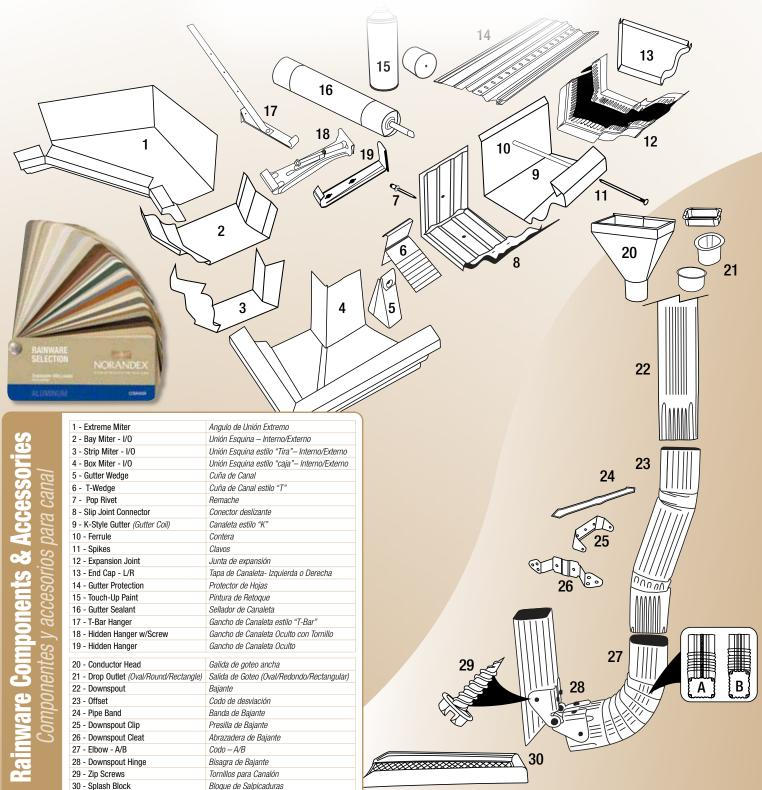
See NEW Premium Stainless Steel Micro Mesh Gutter Screen Pg 24

RAINWARE, TRIM COIL & SIDING ACCESSORIES Lodi Plant

www.acm-metals.com

## **Rainware Components & Accessories**







### **Table of Contents**

Gutter Coil Conversion Chart	2
Gutter Coil	3
Spin Down Gutter Coil	4
Gutters	
End Cap Reference Chart	
Downspouts	
Elbows	
A & B Elbows Variable Degree Elbows	
Offsets	
Downspout Accessories 1	
Leader Heads	
Outlets	
Wire Strainers	
Drain Tile Adapter	11
Y Adapters	
Y Diverters	
Funnels	
Leader Straps	
Pipe Bands/Clips/Cleats	
Downspout Hinges	
Splash Blocks	
Extreme™ Miters	
Box Miters	
Bay Miters	
Strip Miters	
Joints	
Expansion Joints	
Slip Joints	
End Caps	
Hangers 1	
Hidden	
Hangers with Screws	
T-Wedge Hangers	
Gutter Wedges	1/

Wran Around	17
Wrap Around T-Bar	1/ 17
Hanger Straps	
Rainware Accessories	
Ring Shanks	
Ferrules	
Round/Half-Round Products	
Half-Round Gutters	
Round Downspouts	
Round Elbows	
Round Offsets	20
Round Leader Heads	20
Round Leaders Straps	21
Round & Half Round Outlets	
Half-Round Miters	
Half-Round End Caps	
Half-Round Hidden Hangers	
Half-Round Brackets	
Copper Products	
Gutter Protection	
Drain Guard	
Gutter Protection Screen Systems	
Gutter Protection Perforated	25
& Cover Systems	20
Gutter Protection & Accessories	
Soffit and F-Channel & J-Channel	
Hidden Vent Soffit	
F-Channel	
J-Channel Warranties	
Norandex <sup>™</sup> Rainware Color Swatches	

#### PROUDLY FINISHED WITH SHERWIN - WILLIAMS. Coil Coatings

### **To place orders for metal products, please call:** Lodi Plant Customer Service: **Ph 877-213-5962 • Fax 608-362-0599** www.acm-metals.com

For <u>siding and window</u> inquiries, please call Norandex<sup>™</sup> Corporate Customer Service at **800-528-0942** 

LODI PLANT

## <sup>2</sup> NORANDEX<sup>®</sup> Gutter Coil Conversion

LODI PLANT

### **Gutter Coil Conversion Factors**

(Determining Feet to Weight)

Coil Width	Material Thickness	Conversi	on Multiplier Formula	
11-3/4″	.027″ Alum.	lin. ft.	_ X .377 =	# lbs.
11-7/8″	.027″ Alum.		_ X .380 =	
14″	.027″ Alum.		_ X .453 =	
15″	.027″ Alum.	lin. ft	_ X .476 = ;	# Ibs.
11-3/4″	.032″ Alum.	lin. ft	_ X .446 = ;	# Ibs.
11-7/8″	.032″ Alum.	lin. ft	_ X .450 = ÷	# Ibs.
13″	.032″ Alum.	lin. ft	_ X .500 = ;	# Ibs.
15″	.032″ Alum.	lin. ft	_ X .571 = ;	# Ibs.
18″	.032″ Alum.	lin. ft	_ X .678 = ;	# lbs.
11-7/8″	26 ga. Steel	lin. ft	_ X .768 = ;	# Ibs.
12″	26 ga. Steel	lin. ft	_ X .775 = ;	# Ibs.
13″	26 ga. Steel	lin. ft	_ X .839 = ;	# Ibs.
14″	26 ga. Steel	lin. ft	_ X .904 =	# Ibs.
15″	26 ga. Steel	lin. ft	_ X .969 = ;	# Ibs.
19″	26 ga. Steel	lin. ft	_ X 1.23 = ;	# Ibs.
11-7/8″	16 oz. Copper	lin. ft	_ X 0.99 =	# Ibs.
15″	16 oz. Copper	lin. ft	_ X 1.25 = ;	# Ibs.

To process an order for a spin down quantity, determine the number of pounds based on the requested footage by the contractor. Enter the number of pounds on the ticket noting the required footage. After spinning down the required coil footage, re-weigh the coil to verify the actual pounds of coil taken out of inventory. Note the actual weight in shipped column of the ticket. Update the tickets to adjust the invoice accordingly. This process ensures proper invoicing and accurate inventory levels.

These coils are cut from master coils which are slightly thicker in the middle to avoid oil canning during the painting process. The gauge can vary slightly depending on where the coil was cut from the master coil. Inventory will vary if the product is sold by footage and not weight. Remember, product is purchased by the pound. Re-weighing is necessary for accuracy.

#### A NOTE ABOUT COLOR SELECTION

NORANDEX<sup>™</sup> provides color chip cards which show a close representation of the color. The purpose of color chip cards is to narrow down the homeowner choice of colors. Depending upon the substrate, the final selection should always be based on either an aluminum or steel color tile fan deck, viewed in full sunlight.

Metallic colors, such as Copper Penny (CP), Bronze (BZ), Rustic Copper (M2), and Weathered Bronze (WB), have mica (refractive) or aluminum (reflective) flakes added to the paint finish. The color of different products may be the same (as measured on a colorimeter), but the visual appearance may look slightly different when viewed from different angles and varying amount of sunlight. This is a normal occurring phenomenon and is due the chance positioning of the mica and aluminum flakes when added to the paint finish.

## NORANDEX<sup>®</sup> Gutter Coil

LODI PLANT

Gutter Coil	

Part #	Description	Colors	lom. Gauge/ Thickness	Pieces/ Pound
* AGC21178	Alum. 11-7/8" Coil	CP, FR, LN, MS, SS, SI, WH	0.027	350 Lbs.
*AGC21178M2	Alum. 11-7/8" Coil	M2 (Premium Color)	0.027	350 Lbs.
AGC278	Alum. 11-7/8" Coil	30/30, 50/80, 80/RB, AL/WI, BB/BZ, BU/NW, CC/CA, DS/VG, EG/WH, HC/LI, HG/CG, MR/SP, PC/ST, PH/WH, RB/HV, RB/MB, RS/DM, RW/BK, S7/WH, TA/CU, TB/BB, WB/HV, WB/MB, WH/HV, WT/CA	0.027	350 Lbs.
AGC214WH	Alum. 14" Coil	WH	0.027	375 Lbs.
AGC214	Alum. 14" Coil	50/80, BB/BZ, DS/VG, EG/WH, HC/LI, HG/CG, PC/ST, RB/MB, RB/HV, RW/BK, WB/M	B 0.027	375 Lbs.
* AGC215	Alum. 15" Coil	AD, CP, FR, LN, MS, SS, SI, WH	0.027	375 Lbs.
*AGC215M2	Alum. 15" Coil	M2 (Premium Color)	0.027	375 Lbs.
AGC215	Alum. 15" Coil	50/80, 80/RB, AL/WI, BB/BZ, BU/NW, CC/CA, DS/VG, EG/WH, HC/LI, HG/CG, MR/SP, PC/ST, PH/WH, RB/HV, RB/MB, RS/DM, RW/BK, S7/WH, TA/CU, TB/BB, WB/HV, WB/MB, WH/HV, WT/CA	0.027	375 Lbs.
AGC31178	Alum. 11-7/8" Coil	BK, BZ, HV, MS, WH	0.032	350 Lbs.
AGC315	Alum. 15" Coil	BK, BZ, CA, CG, HV, LI, MB, TB, WH	0.032	375 Lbs.
GGC612	Galv. 12" Coil	BB/WH, CC/WH, CG/HG, DS/WH, EG/WH, HV/WH, PC/WH, RB/WH, RW/BK, VG/WH, WI/WH	26 ga	1,000 Lbs.
GGC613	Galv. 13" Coil	BB/WH, CC/WH, CG/HG, DS/WH, HV/WH, PC/WH, RB/WH, RW/BK, VG/WH	26 ga	1,000 Lbs.
GGC614RBWH	Galv. 14" Coil	RB/WH	26 ga	400 Lbs.
GGC154PR	Galv. 15" Coil	Prime	26 ga	400 Lbs.
GGC154HVWH	Galv. 15" Coil	HV/WH	26 ga	400 Lbs.
GGC615WH	Galv. 15" Coil	WH	26 ga	1,000 Lbs.
GGC615	Galv. 15" Coil	BB/WH, CC/WH, CG/HG, DS/WH, EG/WH, HV/WH, PC/WH, RB/WH, RW/BK, TA/CU, VG/WH, WI/WH	26 ga	1,000 Lbs.
GGC619WH	Galv. 19" Coil	WH	26 ga	1,000 Lbs.
GGC619	Galv. 19" Coil	BB/WH, CC/WH, CG/HG, DS/WH, EG/WH, HV/WH, PC/WH, RB/WH, RW/BK, TA/CU, VG/WH, WI/WH	26 ga	1,000 Lbs.
GGC6E5	Galv. 15" Coil "E" Grade	BB/WH, CC/WH, CG/HG, DS/WH, EG/WH, HV/WH, PC/WH, RB/WH, RW/BK, TA/CU, VG/WH, WH/WH, WI/WH	26 ga	1,000 Lbs.
GGC6E9	Galv. 19" Coil "E" Grade	BB/WH, CC/WH, CG/HG, DS/WH, EG/WH, HV/WH, PC/WH, RB/WH, RW/BK, TA/CU, VG/WH, WH/WH, WI/WH	26 ga	1,000 Lbs.
PGC261178	Bond. 11-7/8" Coil	Bond.	26 ga	400 Lbs.
PGC2615	Bond. 15" Coil	Bond.	26 ga	400 Lbs.

**\*NOTE:** One week extended lead-time for these gutter coil colors.

**Note:** .032 aluminum thickness also available with additional lead-time and potential freight charges. Consult your customer service rep for color and coil width availability.

#### **Rainware & Accessories Colors:**

COLOR	CODE	COLOR	CODE	COLOR	CODE	COLOR	CODE	COLOR	CODE
NX ALMOND	AD	COPPER PENNY	СР	HERITAGE CREAM	HC	REDWOOD	RW*	TAHOE BLUE	TA*
ALMOND	AL	COUNTRY BLUE	CU*	NX LINEN	LN	ROSEWOOD	RS	TERRA BRONZE	ТВ
BEAVER BROWN	BB*	DESERT MAUVE	DM	LINEN	LI	ROYAL BROWN	RB*	VICTORIAN GREY	VG*
BLACK	BK*	DESERT SAND	DS*	MARINE GREEN	MR	RUSTIC COPPER	M2**	WEATHERED BRON	IZE WB
BRONZE	BZ	EVERGREEN	EG*	MONTANA SUEDE	MS	NX SAND STONE	SS	WHEAT	WT
BUCKSKIN	BU	FROST	FR	MUSKET BROWN	MB	SANDTONE	ST	WICKER	WI*
CAMEO	CA	HARBOR GREY	HG*	NORWEGIAN WOOD	NW	SEA BLUE	S7	30 WHITE	WH*
CHARCOAL GREY	CG*	HARVEST BROWN	HV*	PEBBLESTONE CLAY	PC*	NX SIERRA	SI	50 WHITE	50
CLASSIC CREAM	CC*			PEACH	PH	SPANISH GREEN	SP	80 WHITE	80

#### \*Available in STEEL

**\*\*Rustic Copper is a PREMIUM color. NOTE:** Rustic Copper (M2) accessories, including miters and end caps, may display paint finish variations due to the metallic painting process, which may affect matching components.

NORANDEX<sup>™</sup> PRODUCT CATALOG

## <sup>4</sup> NORANDEX<sup>®</sup> Gutter Coil

#### LODI PLANT

Spin Down Gutter Coil	Part #	Description	Colors	Nom. Gauge/ Thickness	Pieces/ Pound
	* ASC21178	Alum. 11-7/8" Coil	CP, FR, LN, SS, SI, WH	0.027	Order by the lb.
	* ASC21178M2	Alum. 11-7/8" Coil	M2 (Premium Color)	0.027	Order by the lb.
	ASC278	Alum. 11-7/8" Coil	30/30, 50/80, 80/RB, AL/WI, BB/BZ, BU/NW, CC/CA, DS/VG, EG/WH, HC/LI, HG/CG, MR/SP, PC/ST, PH/WH, RB/HV, RB/MB, RS/DM, RW/BK, S7/WH, TA/CU, TB/BB, WB/HV, WB/MB, WH/HV, WT/CA	0.027	Order by the lb.
	ASC214WH	Alum. 14" Coil	WH	0.027	Order by the lb.
	AGC214	Alum. 14" Coil	50/80, BB/BZ, DS/VG, EG/WH, HC/LI, HG/CG, PC/ST, RB/HV, RB/MB, RW/BK, WB/MI	B 0.027	375 Lbs.
	* ASC215	Alum. 15" Coil	AD, CP, FR, LN, SS, SI, WH	0.027	Order by the lb.
	ASC215	Alum. 15" Coil	50/80, 80/RB, AL/WI, BB/BZ, BU/NW, CC/CA, DS/VG, EG/WH, HC/LI, HG/CG MR/SP, PC/ST, PH/WH, RB/HV, RB/MB, RS/DM, RW/BK, S7/WH, TA/CU, TB/BB, WB/HV, WB/MB, WH/HV, WT/CA	0.027	Order by the lb.
	ASC31178	Alum. 11-7/8" Coil	AL, BU, BZ, CA, DS, FR, HV, MS, PC, RB, ST, TB, WH, WI	0.032	Order by the lb.
	ASC315	Alum. 15" Coil	AL, BZ, CA, FR, HV, MS, PC, RB, TB, WH, WI	0.032	Order by the lb.
	CSC21178	Copper 11-7/8" Coil	Copper	16 oz	Order by the lb.
	CSC215	Copper 15" Coil	Copper	16 oz	Order by the lb.

#### Min. of 25 lbs./Max. of 150 lbs.

**\*NOTE:** One week extended lead-time for these spin down coil colors.

As an extra service, we'll spin down small quantities of a slow moving color on a special order basis. Minimum quantity is 25 lbs.

Please note, once order is activated, no returns or changes can be made.

#### **Rainware & Accessories Colors:**

COLOR	CODE	COLOR	CODE	COLOR	CODE	COLOR	CODE	COLOR	CODE
NX ALMOND	AD	COPPER PENNY	CP	HERITAGE CREAM	HC	REDWOOD	RW*	TAHOE BLUE	TA*
ALMOND	AL	COUNTRY BLUE	CU*	NX LINEN	LN	ROSEWOOD	RS	TERRA BRONZE	TB
BEAVER BROWN	BB*	DESERT MAUVE	DM	LINEN	LI	ROYAL BROWN	RB*	VICTORIAN GREY	VG*
BLACK	BK*	DESERT SAND	DS*	MARINE GREEN	MR	RUSTIC COPPER	M2**	WEATHERED BRON	IZE WB
BRONZE	BZ	EVERGREEN	EG*	MONTANA SUEDE	MS	NX SAND STONE	SS	WHEAT	WT
BUCKSKIN	BU	FROST	FR	MUSKET BROWN	MB	SANDTONE	ST	WICKER	WI*
CAMEO	CA	HARBOR GREY	HG*	NORWEGIAN WOOD	NW	SEA BLUE	S7	30 WHITE	WH*
CHARCOAL GREY	CG*	HARVEST BROWN	HV*	PEBBLESTONE CLAY	PC*	NX SIERRA	SI	50 WHITE	50
CLASSIC CREAM	CC*			PEACH	PH	SPANISH GREEN	SP	80 WHITE	80

NORANDEX<sup>™</sup> PRODUCT CATALOG

\*Available in STEEL \*\*Rustic Copper is a PREMIUM color.

## NORANDEX Gutters

#### LODI PLANT

Gutter - Plain	Part #	Description	Colors	Nom. Gauge/ Thickness	Pieces Length	Pieces/ Box
	PGUPW520	Bond. 5-1/4 Gutter-PW	Bond.	26 ga	20′	Order by the pc.
	PGUPW525	Bond. 5-1/4 Gutter-PW	Bond.	26 ga	25′	Order by the pc.
	PGUPW530	Bond. 5-1/4 Gutter-PW	Bond.	26 ga	30′	Order by the pc.
	PGUPW720	Bond. 7-1/4 Gutter-PW	Bond.	26 ga	20′	Order by the pc.
	PGUPW725	Bond. 7-1/4 Gutter-PW	Bond.	26 ga	25′	Order by the pc.
	PGUPW730	Bond. 7-1/4 Gutter-PW	Bond.	26 ga	30′	Order by the pc.

Note: Also available without wing.

### **Gutter - Curved**



Part #	Description	Colors	Nom. Gauge/ Thickness	Pieces Length	Pieces/ Box
PGUCW525	Bond. 5-1/4 Gutter-CW	Bond.	26 ga	25′	Order by the pc.
PGUCW720	Bond. 7-1/4 Gutter-CW	Bond.	26 ga	20′	Order by the pc.
PGUCW725	Bond. 7-1/4 Gutter-CW	Bond.	26 ga	25′	Order by the pc.
PGUCW730	Bond. 7-1/4 Gutter-CW	Bond.	26 ga	30′	Order by the pc.
Noto: Alco	wailable without wing				

Note: Also available without wing.

#### Gutter - Decco

|--|

Part #	Description	Colors	Nom. Gauge/ Thickness	Pieces Length	Pieces/ Box
PGUDW520	Bond. 5-1/4 Gutter-DW	Bond.	26 ga	20′	Order by the pc.
PGUDW525	Bond. 5-1/4 Gutter-DW	Bond.	26 ga	25′	Order by the pc.
PGUDW530	Bond. 5-1/4 Gutter-DW	Bond.	26 ga	30′	Order by the pc.
PGUDW720	Bond. 7-1/4 Gutter-DW	Bond.	26 ga	20′	Order by the pc.
PGUDW725	Bond. 7-1/4 Gutter-DW	Bond.	26 ga	25′	Order by the pc.
PGUDW730	Bond. 7-1/4 Gutter-DW	Bond.	26 ga	30′	Order by the pc.
PGUDW4R720	Bond. 7-1/4 Gutter-DW 4 Rib	Bond.	26 ga	20′	Order by the pc.
PGUDW4R725	Bond. 7-1/4 Gutter-DW 4 Rib	Bond.	26 ga	25′	Order by the pc.
PGUDW4R730	Bond. 7-1/4 Gutter-DW 4 Rib	Bond.	26 ga	30′	Order by the pc.

Note: Also available without wing.

Gutter - Tile Plain	Part #	Description	Colors	Nom. Gauge/ Thickness	Pieces Length	Pieces/ Box
	PGUTW720	Bond. 7-1/4 Gutter-TW	Bond.	26 ga	20′	Order by the pc.
	PGUTW725	Bond. 7-1/4 Gutter-TW	Bond.	26 ga	25′	Order by the pc.
	PGUTW730	Bond. 7-1/4 Gutter-TW	Bond.	26 ga	30′	Order by the pc.

# 6 NORANDEX Gutters

#### LODI PLANT

Gutter - Tile Curve	Part #	Description	Colors	Nom. Gauge/ Thickness	Pieces Length	Pieces/ Box
	PGUTCW720	Bond. 7-1/4 Gutter-TCW	Bond.	26 ga	20′	Order by the pc.
	PGUTCW725	Bond. 7-1/4 Gutter-TCW	Bond.	26 ga	25′	Order by the pc.
	PGUTCW730	Bond. 7-1/4 Gutter-TCW	Bond.	26 ga	30′	Order by the pc.

Gutter - Tile Decco	Part #	Description	Colors	Nom. Gauge/ Thickness	Pieces Length	Pieces/ Box
	PGUTDW720	Bond. 7-1/4" Gutter-TDW	Bond.	26 ga	20′	Order by the pc.
	PGUTDW725	Bond. 7-1/4" Gutter-TDW	Bond.	26 ga	25′	Order by the pc.
	PGUTDW730	Bond. 7-1/4" Gutter-TDW	Bond.	26 ga	30′	Order by the pc.
	PGUTDW4725	Bond. 7-1/4" Gutter-TDW 4 Rib	Bond.	26 ga	25′	Order by the pc.
	PGUTDW4730	Bond. 7-1/4" Gutter-TDW 4 Rib	Bond.	26 ga	30′	Order by the pc.

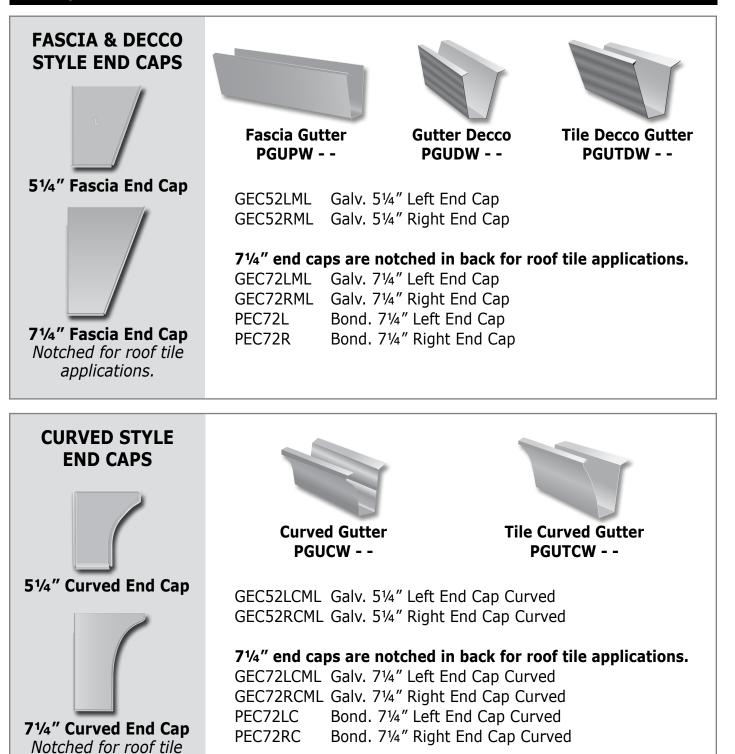
Nom. Gauge/ Thickness **Gutter - K-Style** Pieces Pieces/ Part # Colors Description Length Box PGUKW420 Bond. 4" Gutter- KW Bond. 26 ga 20′ Order by the pc. PGUKW425 Bond. 4" Gutter- KW 26 ga 25′ Bond. Order by the pc. PGUKW430 Bond. 4" Gutter- KW 30′ Bond. 26 ga Order by the pc. PGUKW520 Bond. 5" Gutter- KW Bond. 26 ga 20′ Order by the pc. PGUKW525 Bond. 5" Gutter- KW 26 ga 25′ Order by the pc. Bond. PGUKW530 Bond. 5" Gutter- KW Bond. 26 ga 30′ Order by the pc. PGUKW620 20′ Bond. 6" Gutter- KW Bond. 26 ga Order by the pc. PGUKW625 Bond. 6" Gutter- KW Bond. 26 ga 25′ Order by the pc. PGUKW630 Bond. 6" Gutter- KW w/with only 26 ga 30′ Bond. Order by the pc.

Note: Also available without wing except for PGUKW630.

## NORANDEX<sup>®</sup> End Caps

#### **End Cap Reference Chart**

applications.



LODI PLANT

#### NORANDEX<sup>™</sup> PRODUCT CATALOG

### 8 NORANDEX<sup>®</sup> Downspouts

LODI PLANT

Downspouts	Part #	Description	Colors	Nom. Gauge/ Thickness	Piece Length	Pieces/ Box	Boxes/ Pallet
	ADS238	Alum. D/S 2 x 3 Corrugated 8'	(Listed Below)	0.019	8′	10	28
	ADS238M2	Alum. D/S 2 x 3 Corrugated 8'	M2 (Premium Color	) 0.019	8'	10	28
	ADS2310	Alum. D/S 2 x 3 Corrugated 10'	(Listed Below)	0.019	10'	10	28
	ADS2310M2	Alum. D/S 2 x 3 Corrugated 10'	M2 (Premium Color	) 0.019	10'	10	28
	ADS3410	Alum. D/S 3 x 4 Corrugated 10'	*(Listed Below)	0.019	10'	10	15
	ADS3410M2	Alum. D/S 3 x 4 Corrugated 10'	M2 (Premium Color	) 0.019	10'	10	15
	ADS24510	Alum. D/S 4 x 5 Corrugated 10'	RB, WH	0.027	10′	6	
	*Also availat	ble in Montana Suede (MS)					
	GDS61210	Galv. D/S 1-3/4 x 2-3/4 Steel Painted 10'	(Steel Colors Below)	26 ga	10′	10	
	GDS61210ML	Galv. D/S 1-3/4 x 2-3/4 Steel Plain 10'	Mill	26 ga	10'	10	
	GDS61211ML	Galv. D/S 1-3/4 x 2-3/4 Steel Plain 11'	Mill	26 ga	11′	10	
	GDS82310	Galv. D/S 2 x 3 Steel Corrugated Painted 1	0' (Steel Colors Below)	28 ga	10′	10	
	GDS82310PR	Galv. D/S 2 x 3 Steel Corrugated Painted 3	.0' Prime	28 ga	10′	10	
	GDS82310ML	Galv. D/S 2 x 3 Steel Corrugated 10'	Mill	28 ga	10'	10	
	GDS63410	Galv. D/S 3 x 4 Steel Corrugated Painted 1	0' *(Steel Colors Below)	26 ga	10'	5	
	GDS63410ML	Galv. D/S 3 x 4 Steel Corrugated 10'	Mill	26 ga	10'	5	
	GDSS63410M	Galv. D/S 3 x 4 Steel Plain 10'	Mill	26 ga	10'	5	
	*Note: Exter	nded lead time required for this part in th	nese colors.				
	PDS61210	Bond. D/S 1-3/4 x 2-3/4 Plain 10'	Bond.	26 ga	10′	10	
	PDS61211	Bond. D/S 1-3/4 x 2-3/4 Plain 11'	Bond.	26 ga	11′	10	
	PDS61212	Bond. D/S 1-3/4 x 2-3/4 Plain 12'	Bond.	26 ga	12′	10	
	PDS61220	Bond. D/S 1-3/4 x 2-3/4 Plain 20'	Bond.	26 ga	20′	10	
	PDS61222	Bond. D/S 1-3/4 x 2-3/4 Plain 22'	Bond.	26 ga	22′	10	
	PDS62310	Bond. D/S 2 x 3 Plain 10'	Bond.	26 ga	10'	10	
	PDS63410	Bond. D/S 3 x 4 Plain 10'	Bond.	26 ga	10′	10	
	PDSW61211	Bond. D/S 1-3/4 x 2-3/4 Plain 11'	Bond.	26 ga	11′	10	
	CDS2310	Copper D/S 2 x 3 Corrugated 10'	Copper	10 oz	10′	10	
	CDS3410	Copper D/S 3 x 4 Corrugated 10'	Copper	10 oz	10'	10	
	SMOOTH	I PLAIN	GDS61210	4"			
	CORRUG	GATED		ŧ			
	SEAM A	DS2310, GDS82310	SEAM A	ADS3410,	GDS634	410	



	CCC3301								
COLOR	CODE	COLOR	CODE	COLOR	CODE	COLOR	CODE	COLOR	CODE
NX ALMOND	AD	COPPER PENNY	CP	HERITAGE CREAM	HC	REDWOOD	RW*	TAHOE BLUE	TA*
ALMOND	AL	COUNTRY BLUE	CU*	NX LINEN	LN	ROSEWOOD	RS	TERRA BRONZE	TB
BEAVER BROWN	BB*	DESERT MAUVE	DM	LINEN	LI	ROYAL BROWN	RB*	VICTORIAN GREY	VG*
BLACK	BK*	DESERT SAND	DS*	MARINE GREEN	MR	RUSTIC COPPER	M2**	WEATHERED BROM	VZE WB
BRONZE	BZ	EVERGREEN	EG*	MONTANA SUEDE	MS	NX SAND STONE	SS	WHEAT	WT
BUCKSKIN	BU	FROST	FR	MUSKET BROWN	MB	SANDTONE	ST	WICKER	WI*
CAMEO	CA	HARBOR GREY	HG*	NORWEGIAN WOOD	NW	SEA BLUE	S7	30 WHITE	WH*
CHARCOAL GREY	CG*	HARVEST BROWN	HV*	PEBBLESTONE CLAY	PC*	NX SIERRA	SI	50 WHITE	50
CLASSIC CREAM	CC*			PEACH	PH	SPANISH GREEN	SP	80 WHITE	80

SEAM

120

SEAM

\*Available in STEEL (extended lead-time) \*\*Rustic Copper is a PREMIUM color. NOTE: Rustic Copper (M2) accessories, including miters and end caps, may display paint finish variations due to the metallic painting process, which may affect matching components.

## NORANDEX<sup>®</sup> Elbows

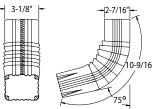
9



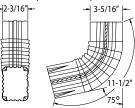
Part #	Description	Colors	Nom. Gauge Thickness	/ Pieces/ Box
AAE23	Alum. 2 x 3 A Corrugated Elbow	(Listed Below)	0.019	30
AAE23M2	Alum. 2 x 3 A Corrugated Elbow	M2 (Premium Color)	0.019	30
ABE23	Alum. 2 x 3 B Corrugated Elbow	(Listed Below)	0.019	30
ABE23M2	Alum. 2 x 3 B Corrugated Elbow	M2 (Premium Color)	0.019	30
AAE34	Alum. 3 x 4 A Corrugated Elbow	(Listed Below)	0.019	30
AAE34M2	Alum. 3 x 4 A Corrugated Elbow	M2 (Premium Color)	0.019	30
ABE34	Alum. 3 x 4 B Corrugated Elbow	(Listed Below)	0.019	30
ABE34M2	Alum. 3 x 4 B Corrugated Elbow	M2 (Premium Color)	0.019	30
AAE245	Alum. 4 x 5 A Corrugated Elbow	RB, WH	0.019	9
ABE245	Alum. 4 x 5 A Corrugated Elbow	RB, WH	0.019	9
GAE812ML	Galv. 1-3/4 x 2-3/4 A Plain Elbow	Mill	28 ga	30
GBE812ML	Galv. 1-3/4 x 2-3/4 B Plain Elbow	Mill	28 ga	30
GAE823	Galv. 2 x 3 A Corrugated Elbow	(Steel Colors Below)	28 ga	30
GBE823	Galv. 2 x 3 B Corrugated Elbow	(Steel Colors Below)	28 ga	30
GAE823ML	Galv. 2 x 3 A Corrugated Elbow	Mill	28 ga	30
GBE823ML	Galv. 2 x 3 B Corrugated Elbow	Mill	28 ga	30
GAE823PR	Galv. 2 x 3 A Corrugated Elbow	Prime	28 ga	30
GBE823PR	Galv. 2 x 3 B Corrugated Elbow	Prime	28 ga	30
GAE634	Galv. 3 x 4 A Corrugated Elbow	*(Steel Colors Below)	26 ga	30
GBE634	Galv. 3 x 4 B Corrugated Elbow	*(Steel Colors Below)	26 ga	30
GAE6734ML	Galv. 3 x 4 A Smooth Elbow	Mill	26 ga	20
GBE6734ML	Galv. 3 x 4 B Smooth Elbow	Mill	26 ga	20
PAE12	Bond. 1-3/4 x 2-3/4 Smooth A Elbow	Bond.	26 ga	20
CA/BE23	Copper 2 x 3 A/B Corrugated Elbow	Copper	10 oz	Order by the pc.
CA/BE34	Copper 3 x 4 A/B Corrugated Elbow	Copper	10 oz	Order by the pc.

\*Note: Extended lead time required for this part in these colors.

#### AAE23, GAE823, CAE23



#### ABE23, GBE823, CBE23



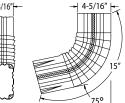
#### AAE34, GAE634, CAE34

3-1/4"

12-3/4"

4-1/4"

## ABE34, GBE634, CBE34



Variable Deg. Elbows	Part #	Description	Colors	Nom. Gauge/ Thickness	Pieces/ Box
Variable degree elbows are used to go	AAE423	Alum. 2 x 3 A Var Deg Elbow 45°	(Listed Below)	0.019	30
around obstructions (ledge jumpers) or transition to the slope of the roof. Number of crimps to create angle can vary with manufacturer.	ABE423	Alum. 2 x 3 B Var Deg Elbow 45°	(Listed Below)	0.019	30
	AAE923	Alum. 2 x 3 A Var Deg Elbow 90°	(Listed Below)	0.019	24
	ABE923	Alum. 2 x 3 B Var Deg Elbow 90°	(Listed Below)	0.019	24
vary with manufacturer.	GAE8412ML	Galv. 1-3/4 x 2-3/4 Smooth A Var Deg Elbow 45	° Mill	28 ga	20
	GAE8912ML	Galv. 1-3/4 x 2-3/4 Smooth A Var Deg Elbow 90	° Mill	28 ga	20
	GAE8423ML	Galv. 2 x 3 Smooth A Var Deg Elbow 45°	Mill	28 ga	20
	GAE8623ML	Galv. 2 x 3 Smooth A Var Deg Elbow 60°	Mill	28 ga	20
	GAE63490ML	Galv. 3 x 4 Smooth A Var Deg Elbow 90°	Mill	26 ga	30
	PAE912	Bond. 1-3/4 x 2-3/4 Smooth A Var Deg Elbow 90	)° Bond.	26 ga	20

#### **Rainware & Accessories Colors:**

COLOR	CODE	COLOR	CODE	COLOR	CODE	COLOR	CODE	COLOR	CODE
NX ALMOND	AD	COPPER PENNY	CP	HERITAGE CREAM	HC	REDWOOD	RW*	TAHOE BLUE	TA*
ALMOND	AL	COUNTRY BLUE	CU*	NX LINEN	LN	ROSEWOOD	RS	TERRA BRONZE	TB
BEAVER BROWN	BB*	DESERT MAUVE	DM	LINEN	LI	ROYAL BROWN	RB*	VICTORIAN GREY	VG*
BLACK	BK*	DESERT SAND	DS*	MARINE GREEN	MR	RUSTIC COPPER	M2**	WEATHERED BROM	IZE WB
BRONZE	BZ	EVERGREEN	EG*	MONTANA SUEDE	MS	NX SAND STONE	SS	WHEAT	WT
BUCKSKIN	BU	FROST	FR	MUSKET BROWN	MB	SANDTONE	ST	WICKER	WI*
CAMEO	CA	HARBOR GREY	HG*	NORWEGIAN WOOD	NW	SEA BLUE	S7	30 WHITE	WH*
CHARCOAL GREY	CG*	HARVEST BROWN	HV*	PEBBLESTONE CLAY	PC*	NX SIERRA	SI	50 WHITE	50
CLASSIC CREAM	CC*			PEACH	PH	SPANISH GREEN	SP	80 WHITE	80

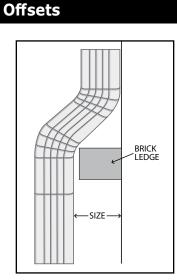
**\*Available in STEEL** (extended lead-time)

**\*\*Rustic Copper is a PREMIUM color. NOTE:** Rustic Copper (M2) accessories, including miters and end caps, may display paint finish variations due to the metallic painting process, which may affect matching components.

NORANDEX<sup>™</sup> PRODUCT CATALOG

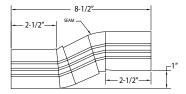
## <sup>10</sup> NORANDEX Offsets

#### LODI PLANT

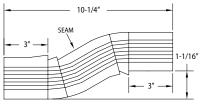


We have several varieties of offset downspout connections to transition gracefully over a brick ledge.You can eliminate the awkward look of a twopiece configuration with our choice of 1" to 6" away-fromthe-wall options.

ABO1123A A-Offset



ABO1134A A-Offset



Part #	Description	Colors	Nom. Gauge/ Thickness	Pieces/ Box
ABO2A23A	Alum. Brickledge Offsets (2 pc.) 2 x 3 A's, 4 Crimps 45°	(Listed Below)	0.019	18 pcs./9 sets
ABO2A23B	Alum. Brickledge Offsets (2 pc.) 2 x 3 B's, 3 Crimps 45°	(Listed Below)	0.019	18 pcs./9 sets
ABO2A34A	Alum. Brickledge Offsets (2 pc.) 3 x 4 A's, 3 Crimps 45°	*(Listed Below)	0.019	18 pcs./9 sets
ABO2A34B	Alum. Brickledge Offsets (2 pc.) 3 x 4 B's, 3 Crimps 45°	*(Listed Below)	0.019	18 pcs./9 sets
ABO1123A	Alum. 2 x 3 - 1" Offset A's	*(Listed Below)	0.019	24
ABO1223A	Alum. 2 x 3 - 2" Offset A's	(Listed Below)	0.019	24
ABO1223AM2	Alum. 2 x 3 - 2″ Offset A's	M2 (Premium Color)	0.019	24
ABO1223B	Alum. 2 x 3 - 2" Offset B's	(Listed Below)	0.019	24
ABO1423A	Alum. 2 x 3 - 4" Offset A's	(Listed Below)	0.019	20
ABO1423AM2	Alum. 2 x 3 - 4″ Offset A's	M2 (Premium Color)	0.019	20
ABO1423B	Alum. 2 x 3 - 4" Offset B's	(Listed Below)	0.019	20
ABO1134A	Alum. 3 x 4 - 1" Offset A's	(Listed Below)	0.019	24
ABO1134AM2	Alum. 3 x 4 - 1″ Offset A's	M2 (Premium Color)	0.019	24
ABO1134B	Alum. 3 x 4 - 1" Offset B's	(Listed Below)	0.019	24
ABO1234A	Alum. 3 x 4 - 2" Offset A's	(Listed Below)	0.019	24
ABO1234AM2	Alum. 3 x 4 - 2″ Offset A's	M2 (Premium Color)	0.019	24
ABO1234B	Alum. 3 x 4 - 2" Offset B's	(Listed Below)	0.019	24
ABO1334A	Alum. 3 x 4 - 3" Offset A's	(Listed Below)	0.019	24
ABO1334AM2	Alum. 3 x 4 - 3" Offset A's	M2 (Premium Color)	0.019	24
ABO1334B	Alum. 3 x 4 - 3" Offset B's	(Listed Below)	0.019	24
ABO1434A	Alum. 3 x 4 - 4" Offset A's	(Listed Below)	0.019	20
ABO1434AM2	Alum. 3 x 4 - 4" Offset A's	M2 (Premium Color)	0.019	20
ABO1434B	Alum. 3 x 4 - 4" Offset B's	(Listed Below)	0.019	20
ABO1323A	Alum. 2 x 3 - 3" Offset A's	*(Listed Below)	0.019	24
ABO1323B	Alum. 2 x 3 - 3" Offset B's	*(Listed Below)	0.019	24
ABO1523A	Alum. 2 x 3 - 5" Offset A's	*(Listed Below)	0.019	20
ABO1523B	Alum. 2 x 3 - 5" Offset B's	*(Listed Below)	0.019	20
ABO1623A		*(Listed Below)	0.019	20
ABO1623B	Alum. 2 x 3 - 6" Offset B's	*(Listed Below)	0.019	20
ABO1534A	Alum. 3 x 4 - 5" Offset A's	*(Listed Below)	0.019	20
ABO1534B	Alum. 3 x 4 - 5" Offset B's	*(Listed Below)	0.019	20
ABO1634A	Alum. 3 x 4 - 6" Offset A's	*(Listed Below)	0.019	20
ABO1634B	Alum. 3 x 4 - 6" Offset B's	*(Listed Below)	0.019	20
GBO1123A	Galv. 2 x 3 - 1" Offset A's	(Steel Colors Below)	26 ga	24
GBO1123B	Galv. 2 x 3 - 1" Offset B's	(Steel Colors Below)	26 ga	24
GBO1334B	Galv. 3 x 4 - 3" Offset B's	HV, WH	26 ga	24
GAOE823	Galv. 2 x 3 - 3" Offset Elbow A's	HV, WH	28 ga	24
GBOE823	Galv. 2 x 3 - 3" Offset Elbow B's	HV, WH	28 ga	24
GAOE34	Galv. 3 x 4 - 3" Offset Elbow A's	HV, WH	26 ga	24
GBOE34	Galv. 3 x 4 - 3" Offset Elbow B's	HV, WH	26 ga	24
CB01223A	Copper 2 x 3 - 2" Offset A's	Copper	10 oz	Order by the pc.
CBO1323A	Copper 2 x 3 - 3" Offset A's	Copper	10 oz	Order by the pc.
CBO1423A	Copper 2 x 3 - 4" Offset A's	Copper	10 oz	Order by the pc.
, CBO1134A	Copper 3 x 4 - 1" Offset A's	Copper	10 oz	Order by the pc.
CBO1234A	Copper 3 x 4 - 2" Offset A's	Copper	10 oz	Order by the pc.
CBO1334A	Copper 3 x 4 - 3" Offset A's	Copper	10 oz	Order by the pc.
CBO1434A	Copper 3 x 4 - 4" Offset A's	Copper	10 oz	Order by the pc.
CBO1634A	Copper 3 x 4 - 6" Offset A's	Copper	10 oz	Order by the pc.

\*Not available in Rustic Copper (M2).

#### **Rainware & Accessories Colors:**

COLOR	CODE	COLOR	CODE	COLOR	CODE	COLOR	CODE	COLOR	CODE
NX ALMOND	AD	COPPER PENNY	CP	HERITAGE CREAM	HC	REDWOOD	RW*	TAHOE BLUE	TA*
ALMOND	AL	COUNTRY BLUE	CU*	NX LINEN	LN	ROSEWOOD	RS	TERRA BRONZE	ТВ
BEAVER BROWN	BB*	DESERT MAUVE	DM	LINEN	LI	ROYAL BROWN	RB*	VICTORIAN GREY	VG*
BLACK	BK*	DESERT SAND	DS*	MARINE GREEN	MR	RUSTIC COPPER	M2**	WEATHERED BROM	IZE WB
BRONZE	BZ	EVERGREEN	EG*	MONTANA SUEDE	MS	NX SAND STONE	SS	WHEAT	WT
BUCKSKIN	BU	FROST	FR	MUSKET BROWN	MB	SANDTONE	ST	WICKER	WI*
CAMEO	CA	HARBOR GREY	HG*	NORWEGIAN WOOD	NW	SEA BLUE	S7	30 WHITE	WH*
CHARCOAL GREY	CG*	HARVEST BROWN	HV*	PEBBLESTONE CLAY	PC*	NX SIERRA	SI	50 WHITE	50
CLASSIC CREAM	CC*			PEACH	PH	SPANISH GREEN	SP	80 WHITE	80

\*Available in STEEL (extended lead-time)

**\*\*Rustic Copper is a PREMIUM color. NOTE:** Rustic Copper (M2) accessories, including miters and end caps, may display paint finish variations due to the metallic painting process, which may affect matching components.

NORANDEX<sup>™</sup> PRODUCT CATALOG

## NORANDEX Downspout Accessories

LODI PLANT

Leader Heads	Part #	Description	Colors	Nom. Gauge/ Thickness	Pieces/ Box
	ALH23WH	Alum. 2 x 3 Leader Head - 9 x 7 Opening	WH	0.027	15
	ALH34WH	Alum. 3 x 4 Leader Head - 10 x 6 Opening	WH	0.027	12
	GLH12ML	Galv. 1-3/4 x 2-3/4 Leader Head - 10 x 5 Opening	g Mill	26 ga	Order by the pc.
	GLH23ML	Galv. 2 x 3 Leader Head - 9 x 7 Opening	Mill	26 ga	Order by the pc.
	GLH34ML	Galv. 3 x 4 Leader Head - 9 x 7 Opening	Mill	26 ga	Order by the pc.
	ССНЗ	Copper 3" Conductor Head	Copper	16 oz	Order by the pc.

Outlets	Part #	Description	Colors	Nom. Gauge/ Thickness	Pieces/ Box
Rectangle	AOOV34ML	Alum. 4" Oval Outlet	*	0.019	50
Outlet	AORE23ML	Alum. 2 x 3 Rectangle Outlet	*	0.019	30
Outlet	AORE34ML	Alum. 3 x 4 Rectangle Outlet	*	0.019	50
	AORE45ML	Alum. 4 x 5 Rectangle Outlet	*	0.019	50
	GOOV3ML	Galv. 3" Oval Outlet	Mill	28 ga	50
Oval	GORE12ML	Galv. 1-3/4 x 2-3/4 Rectangle Outlet	Mill		50
Outlet	CORE23	Copper 2 x 3 Rectangle Outlet	Copper	16 oz	Order by the pc.
	CORE34	Copper 3 x 4 Rectangle Outlet	Copper	16 oz	Order by the pc.

with mill manufacturer's discretion.

Pieces/ Box Wire Strainers Part # Description Colors GWS2 Galv. 2" Wire Strainer Mill 50 GWS3 Galv. 3" Wire Strainer Mill 50

Drain Tile	Adapters	Part #	Description	Colors	Pieces/ Box
		APVC233WH	PVC 2 x 3 x 3 Flush Mount Adapter	WH	12
APVC234	DTA344	APVC234	PVC 2 x 3 x 4 Flush Mount Adapter	WH	12
		DTA234	High Density Polyethylene 2x3 Adapter	BK	12
		DTA344	High Density Polyethylene 3x4 Adapter	BK, WH	24
	#				

Nom. Gauge/ Thickness Adapters Pieces/ Colors Part # Description Box AYA23 - -RB, WH Alum. 2 x 3 Y Adapter 0.019 10 AYA34 - -Alum. 3 x 4 Y Adapter RB, WH 0.019 10

<b>Y</b> Diverters	Part #	Description	Colors	Nom. Gauge/ Thickness	Pieces/ Box
le.	AYD23	Alum. 2 x 3 Y Diverter	RB, WH	0.019	10
in I	AYD34	Alum. 3 x 4 Y Diverter	RB, WH	0.019	10

## <sup>12</sup> NORANDEX<sup>®</sup> Downspout Accessories

LODI PLANT

Funnels	Part #	Description	Colors	Nom. Gauge/ Thickness	Pieces/ Box	
	AFN23	Alum. 2 x 3 Funnel	RB, WH	0.018	12	
	AFN34RB	Alum. 3 x 4 Funnel	RB	0.018	12	



Pipe Bands/Clips/Cleats	Part #	Description	Colors	Nom. Gauge/ Thickness	Pieces/ Box
	ADSPB23	Alum. 2 x 3 Pipe Band	(Listed Below)	0.019	100
ADSPB23,	ADSPB34	Alum. Pipe Band, Fits 2 x 3 & 3 x 4	(Listed Below)	0.019	100
GDSPB23	ADSPB34M2	Alum. Pipe Band, Fits 2 x 3 & 3 x 4	M2 (Premium Color)	0.019	100
	APC1	Alum. 2 x 3 Pipe Cleat	RB, WH	0.019	100
	ADSCP23	Alum. 2 x 3 Clip	*(Listed Below)	0.032	100
	ADSCP34	Alum. 3 x 4 Clip	(Listed Below)	0.032	50
ADSPB34, GDSPB34	*Also availat	ole in Montana Suede (MS).			
	GDSPB12	Galv. 1-3/4 x 2-3/4 Leader Strap	BB, BK, CC, CG, CU, DS, EG, HG HV, PC, RB, RW, TA, VG, WH, W		100
	GDSPB12ML	Galv. 1-3/4 x 2-3/4 Leader Strap	Mill	26 ga	100
APC1	GDSPB23	Galv. 2 x 3 Pipe Band	(Steel Colors Below)	26 ga	100
	GDSPB23ML	Galv. 2 x 3 Leader Strap	Mill	26 ga	100
0	GDSPB34	Galv. Pipe Band, Fits 2 x 3 & 3 x 4	(Steel Colors Below)	26 ga	100
	GDSPB34ML	Galv. 3 x 4 Leader Strap	Mill	26 ga	100
	GDSPB46ML	Galv. 4 x 6 Pipe Band	Mill	26 ga	100
	CDSCP23	Copper 2 x 3 Clip	Copper	16 oz (	Order by the pc.

<b>Downspout Hinges</b>	Part #	Description	Colors	Pairs/ Bag	Bags/ Box	Pairs/ Box
1200	AZHWH	Aluminum 2 x 3 / 3 x 4 Zip Hinge	WH	12 pairs	20	240 pairs



Splash Blocks	Part #	Description	Colors	Pieces/ Box	
	SBGN	Splash Block - Green	GN	Order by the pc. 10 pcs./box	
	SBBR	Splash Block - Brown	BR	Order by the pc. 10 pcs./box	

#### **Rainware & Accessories Colors:**

COLOR	CODE	COLOR	CODE	COLOR	CODE	COLOR	CODE	COLOR	CODE
NX ALMOND	AD	COPPER PENNY	CP	HERITAGE CREAM	HC	REDWOOD	RW*	TAHOE BLUE	TA*
ALMOND	AL	COUNTRY BLUE	CU*	NX LINEN	LN	ROSEWOOD	RS	TERRA BRONZE	TB
BEAVER BROWN	BB*	DESERT MAUVE	DM	LINEN	LI	ROYAL BROWN	RB*	VICTORIAN GREY	VG*
BLACK	BK*	DESERT SAND	DS*	MARINE GREEN	MR	RUSTIC COPPER	M2**	WEATHERED BRON	IZE WB
BRONZE	BZ	EVERGREEN	EG*	MONTANA SUEDE	MS	NX SAND STONE	SS	WHEAT	WT
BUCKSKIN	BU	FROST	FR	MUSKET BROWN	MB	SANDTONE	ST	WICKER	WI*
CAMEO	CA	HARBOR GREY	HG*	NORWEGIAN WOOD	NW	SEA BLUE	S7	30 WHITE	WH*
CHARCOAL GREY	CG*	HARVEST BROWN	HV*	PEBBLESTONE CLAY	PC*	NX SIERRA	SI	50 WHITE	50
CLASSIC CREAM	CC*			PEACH	PH	SPANISH GREEN	SP	80 WHITE	80

**\*Available in STEEL** (extended lead-time)

**\*Rustic Copper is a PREMIUM color. NOTE:** Rustic Copper (M2) accessories, including miters and end caps, may display paint finish variations due to the metallic painting process, which may affect matching components.

#### Mitoro TT **NE V**<sup>™</sup>

CAMEO

CHARCOAL GREY

CLASSIC CREAM

CA

CG\*

CC\*

HARBOR GREY

HARVEST BROWN

HG\*

HV\*

LO	DI	PL	AN.	١T
				•••

13

NORANDE	K Mite	ers					LODI PLANT
Extreme™ Miters	Part #		Description		Colors	Nom. Gauge/ Thickness	Pieces/ Box
	AEM5	Alun	n. 5″ Extreme™ Miter	F	RB, WH, 80	0.019	10
Extrem	ALMOWIT	Alun	n. 6″ Extreme™ Miter		WH	0.019	10
Box Miters	Part #		Description		Colors	Nom. Gauge/ Thickness	Pieces/ Box
	ABM5I	Alun	n. 5" Inside K Box Miter	(L	isted Below)	0.019	20
	ABM5IM2	Alun	n. 5″ Inside K Box Miter	M2 (F	Premium Color)	0.019	20
Box Mi Insid		Alun	n. 5" Outside K Box Miter	(L	isted Below)	0.019	20
Insid	ABM50M2	Alun	n. 5″ Outside K Box Miter	M2 (F	Premium Color)	0.019	20
	ABM6I		n. 6" Inside K Box Miter	*(L	isted Below)	0.019	20
Box Miter	ABM6IM2	Alun	n. 6" Inside K Box Miter		Premium Color)	0.019	20
Outside	<u>ABM60</u>		n. 6" Outside K Box Miter		isted Below)	0.019	20
	ABM6OM2	Alun	n. 6" Outside K Box Miter	M2 (F	Premium Color)	0.019	20
	*Also ava	ilable in	Montana Suede (MS)				
	CBM5I	Сорг	oer 5" Inside K Box Miter		Copper	16 oz	Order by the pc.
	CBM50	Cop	oer 5" Outside K Box Miter		Copper	16 oz	Order by the pc.
	CBM6I	Сор	oer 6" Inside K Box Miter		Copper	16 oz	Order by the pc.
	CBM60	Сорг	per 6" Outside K Box Miter		Copper	16 oz	Order by the pc.
<b>Bay Miters</b>	Part #		Description		Colors	Nom. Gauge/ Thickness	Pieces/ Box
	ABY5I	Alur	n. 5″ Inside K Bay Miter	(L	isted Below)	0.019	20
• Bay Miter	ABY5IM2	Aluı	n. 5″ Inside K Bay Miter	M2 (F	Premium Color)	0.019	20
45° Inside	ABY50	Alur	n. 5" Outside K Bay Miter	(L	isted Below)	0.019	20
	ABY50M2	Aluı	n. 5" Outside K Bay Miter	M2 (F	Premium Color)	0.019	20
Bay Miter	ABY6I	Alur	n. 6" Inside K Bay Miter	(L	isted Below)	0.019	20
45° Outside	ABY6IM2	Aluı	n. 6″ Inside K Bay Miter	M2 (F	Premium Color)	0.019	20
	ABY60	Alur	n. 6" Outside K Bay Miter	(L	isted Below)	0.019	20
	ABY6OM2	Aluı	n. 6" Outside K Bay Miter	M2 (F	Premium Color)	0.019	20
	CBY5I	Сор	per 5" Inside K Bay Miter		Copper	16 oz	Order by the pc.
	CBY50		per 5" Outside K Bay Miter		Copper	16 oz	Order by the pc.
	CBY6I		per 6" Inside K Bay Miter		Copper	16 oz	Order by the pc.
	CBY60	Сор	per 6" Outside K Bay Miter		Copper	16 oz	Order by the pc.
Strip Miters	Part #		Description		Colors	Nom. Gauge/ Thickness	Pieces/ Box
	ASM5I	Alur	n. 5" Inside K Strip Miter	(L	isted Below)	0.027	20
Strip Miter	ASM5IM2	Aluı	n. 5″ Inside K Strip Miter	M2 (F	Premium Color)	0.027	20
90° Inside	ASM50	Alur	n. 5" Outside K Strip Miter	(L	isted Below)	0.027	20
	ASM50M2	Aluı	n. 5" Outside K Strip Miter	M2 (F	Premium Color)	0.027	20
Strip Miter	ASM6I	Alur	n. 6" Inside K Strip Miter	(L	isted Below)	0.027	20
90° Outside	ASM6IM2	Aluı	n. 6" Inside K Strip Miter	M2 (F	Premium Color)	0.027	20
90 Outside	ASM60		n. 6" Outside K Strip Miter		isted Below)	0.027	20
	ASM6OM2		n. 6" Outside K Strip Miter	M2 (F	Premium Color)	0.027	20
	CSM5I		per 5" Inside K Strip Miter		Copper	16 oz	Order by the pc.
	CSM50		per 5" Outside K Strip Mite	r	Copper	16 oz	Order by the pc.
	CSM6I CSM60		per 6" Inside K Strip Miter per 6" Outside K Strip Mite	r	Copper Copper	16 oz 16 oz	Order by the pc. Order by the pc.
Rainware & Accessories							
	OLOR	CODE		ODE	COLOR	CODE	COLOR CODE
	OPPER PENNY	CP CU*		HC	REDWOOD	RW*	TAHOE BLUE TA*
	OUNTRY BLUE ESERT MAUVE	CU* DM		LN LI	ROSEWOOD ROYAL BROWN	RS RB*	TERRA BRONZE TB VICTORIAN GREY VG*
BLACK BK* DI	ESERT SAND	DS*	MARINE GREEN	MR	RUSTIC COPPER	M2**	WEATHERED BRONZE WB
	/ERGREEN ROST	EG* FR		MS MB	NX SAND STONE SANDTONE	SS ST	WHEAT WT WICKER WI*
	ARBOR GREY	HG*		NW	SFA BLUE	57	30 WHITE WH*

**\****Rustic Copper is a PREMIUM color. NOTE: Rustic Copper (M2) accessories, including miters and end caps, may display paint finish variations due to* the metallic painting process, which may affect matching components.

NW

PC\*

PH

SEA BLUE

NX SIERRA

SPANISH GREEN

NORWEGIAN WOOD

PEBBLESTONE CLAY

PEACH

WH\*

50

80

30 WHITE

50 WHITE

80 WHITE

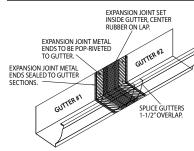
S7 SI

SP

# <sup>14</sup> NORANDEX<sup>®</sup> Joints

LODI PLANT

<b>Expansion Joints</b>	Part #	Description	Colors	Nom. Gauge/ Thickness	Pieces/ Box	
	AEJ5ML	Alum. 5" K Expansion Joint	Mill	0.030	12	
	AEJ6ML	Alum. 6" K Expansion Joint	Mill	0.030	12	



A 50' section of gutter can potentially expand almost 2/3 of an inch from winter to summer causing gutters to buckle. Expansion joints are a preventive measure for excessive movement in the gutter, and should be mounted in place every 50' of exceptionally long gutter runs.

Slip Joints	Part #	Description	Colors	Nom. Gauge/ Thickness	Pieces/ Box
-	ASJC5	Alum. 5" K Slip Joint	RB, WH	0.019	Order by the pc.
	2-3/4″ •	● ● ● ● ● ● ● ● ● ● ● ● ● ● ● ● ● ● ●			
	3-1/2"				

#### ALUMINUM Roofing Accessories Colors:

	COLOR	CODE	COLOR	CODE
Γ	ROYAL BROWN	RB	WHITE	WH

# NORANDEX<sup>®</sup> End Caps

15

End Caps	Part #	Description	Colors	Nom. Gauge/ Thickness	Piece Length	Pieces/ Box
	AEC5L	Alum. 5" Left End Cap - K-Style	*(Listed Below)	0.019	5″	50
	AEC5LM2	Alum. 5" Left End Cap - K-Style	M2 (Premium Color)	0.019	5″	50
	AEC5R	Alum. 5" Right End Cap - K-Style	*(Listed Below)	0.019	5″	50
	AEC5RM2	Alum. 5" Right End Cap - K-Style	M2 (Premium Color)	0.019	5″	50
	AEC6L	Alum. 6" Left End Cap - K-Style	(Listed Below)	0.019	6″	50
L /	AEC6LM2	Alum. 6" Left End Cap - K-Style	M2 (Premium Color)	0.019	6″	50
	AEC6R	Alum. 6" Right End Cap - K-Style	(Listed Below)	0.019	6″	50
	AEC6RM2	Alum. 6" Right End Cap - K-Style	M2 (Premium Color)	0.019	6″	50
FASCIA	AFEC525L	Alum. 5¼" Left End Cap Seamless Fascia	(Listed Below)	0.019	5¼″	50
TASCIA	AFEC525R	Alum. 5¼" Right End Cap Seamless Fascia	(Listed Below)	0.019	5¼″	50
:	*Also availab	le in Montana Suede (MS)				
	GEC4LML	Galv. 4" Left End Cap - K-Style	Mill	26 ga	4″	50
	GEC4RML	Galv. 4" Right End Cap - K-Style	Mill	26 ga	4″	50
	GEC5L	Galv. 5" Left End Cap - K-Style	(Steel Colors Below)	26 ga	5″	30
	GEC5R	Galv. 5" Right End Cap - K-Style	(Steel Colors Below)	26 ga	5″	30
	GEC5LML	Galv. 5" Left End Cap - K-Style	Mill	26 ga	5″	50
K-STYLE	GEC5RML	Galv. 5" Right End Cap - K-Style	Mill	26 ga	5″	50
	GEC6L	Galv. 6" Left End Cap - K-Style	(Steel Colors Below)	26 ga	6″	30
	GEC6R	Galv. 6" Right End Cap - K-Style	(Steel Colors Below)	26 ga	6″	30
	GEC6LPR	Galv. 6" Left End Cap - K-Style	Prime	26 ga	6″	30
	GEC6RPR	Galv. 6" Right End Cap - K-Style	Prime	26 ga	6″	30
	GEC6LML	Galv. 6" Left End Cap - K-Style	Mill	26 ga	6″	50
	GEC6RML	Galv. 6" Right End Cap - K-Style	Mill	26 ga	6″	50
	GEC52LC	Galv. 5¼" Left End Cap fits Curved style gutters	(Steel Colors Below)	26 ga	5¼″	50
	GEC52RC	Galv. 5¼" Right End Cap fits Curved style gutters	(Steel Colors Below)	26 ga	5¼″	50
SEAMLESS FASCIA	GEC52LCML	Galv. 51/4 Left End Cap fits Curved style gutters	Mill	26 ga	5¼″	50
	GEC52RCML	Galv. 5¼" Right End Cap fits Curved style gutters	Mill	26 ga	5¼″	50
	GEC72LCML	Galv. 7 <sup>1</sup> / <sub>4</sub> " Left End Cap fits Curved style gutters, notched for roof tile apps.	Mill	26 ga	7¼″	50
	GEC72RCML	Galv. 7¼" Right End Cap fits Curved style gutters, notched for roof tile apps.	Mill	26 ga	7¼″	50
	GFEC725L	Galv. 71/4 Left End Cap Seamless Fascia	(Steel Colors Below)	26 ga	7¼″	50
	GFEC725R	Galv. 7¼" Right End Cap Seamless Fascia	(Steel Colors Below)	26 ga	7¼″	50
	GEC52LML	Galv. 5¼" Left End Cap fits Fascia & Decco style gutters	Mill	26 ga	5¼″	50
	GEC52RML	Galv. 51/4" Right End Cap fits Fascia & Decco style gutters	Mill	26 ga	5¼″	50
	GEC72LML	Galv. 7¼" Left End Cap fits Fascia & Decco style gutters, notched for roof tile	11	26 ga	7¼″	50
	GEC72RML	Galv. 7¼" Right End Cap fits Fascia & Decco style gutters, notched for roof til		26 ga	7¼″	50
	PEC5L	Bond. 5" Left End Cap fits K-Style gutters	Bond.	26 ga	5¼″	50
	PEC5R	Bond. 5" Right End Cap fits K-Style gutters	Bond.	26 ga	5¼″	50
	PEC52L	Bond. 5¼″ Left End Cap fits Fascia & Decco gutters	Bond.	26 ga	5¼″	50
	PEC52R	Bond. 514" Right End Cap fits Fascia & Decco gutters	Bond.	26 ga	5¼″	50
	PEC72L	Bond. 7¼" Left End Cap fits Fascia & Decco style gutters, notched for roof tile		26 ga	7¼″	50
CURVED	PEC72R	Bond. 7 <sup>1</sup> / <sup>4</sup> Right End Cap fits Fascia & Decco style gutters, notched for roof ti		26 ga	7¼″	50
	PEC72LC	Bond. 71/4" Left End Cap fits Curved style gutters, notched for roof tile apps.	Bond.	26 ga	7¼″	50
	PEC72RC	Bond. 7¼" Right End Cap fits Curved style gutters, notched for roof tile apps.	Bond.	26 ga	7¼″	50
	CEC5L/R	Copper 5" Left/Right End Cap - K-Style	Copper	10 oz	5″	Order by pc.
	CEC6L/R	Copper 6" Left/Right End Cap - K-Style	Copper	10 oz	6″	Order by pc.

#### **Rainware & Accessories Colors:**

COLOR	CODE	COLOR	CODE	COLOR	CODE	COLOR	CODE	COLOR	CODE
NX ALMOND	AD	COPPER PENNY	СР	HERITAGE CREAM	HC	REDWOOD	RW*	TAHOE BLUE	TA*
ALMOND	AL	COUNTRY BLUE	CU*	NX LINEN	LN	ROSEWOOD	RS	TERRA BRONZE	ТВ
BEAVER BROWN	BB*	DESERT MAUVE	DM	LINEN	LI	ROYAL BROWN	RB*	VICTORIAN GREY	VG*
BLACK	BK*	DESERT SAND	DS*	MARINE GREEN	MR	RUSTIC COPPER	M2**	WEATHERED BROM	IZE WB
BRONZE	BZ	EVERGREEN	EG*	MONTANA SUEDE	MS	NX SAND STONE	SS	WHEAT	WT
BUCKSKIN	BU	FROST	FR	MUSKET BROWN	MB	SANDTONE	ST	WICKER	WI*
CAMEO	CA	HARBOR GREY	HG*	NORWEGIAN WOOD	NW	SEA BLUE	S7	30 WHITE	WH*
CHARCOAL GREY	CG*	HARVEST BROWN	HV*	PEBBLESTONE CLAY	PC*	NX SIERRA	SI	50 WHITE	50
CLASSIC CREAM	CC*			PEACH	PH	SPANISH GREEN	SP	80 WHITE	80

\*Available in STEEL (extended lead-time)

**\*\*Rustic Copper is a PREMIUM color. NOTE:** Rustic Copper (M2) accessories, including miters and end caps, may display paint finish variations due to the metallic painting process, which may affect matching components.

### 16 NORANDEX<sup>®</sup> Hangers

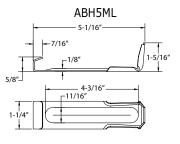
#### **Hidden Hangers**

#### LODI PLANT

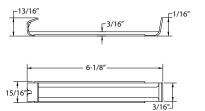


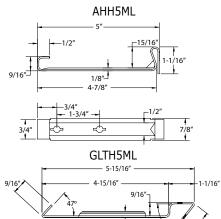
Part #	Description	Colors	Nom. Gauge/ Thickness	Piece Length	Pieces/ Box
ABH451ML	Alum. 4-1/2" Backless Std. Bar Hanger	Mill	0.060	4-1/2″	100
* ALTH45ML	Alum. 4-1/2" Locktype Hanger	Mill	0.060	4-1/2″	100
ABH51ML	Alum. 5" Backless Std. Bar Hanger	Mill	0.060	5″	100
ABH5ML	Alum. 5" Backless Std. Bar Hanger	Mill	0.060	5″	400
AHH5ML	Alum. 5" Hook Hanger with Clip	Mill	0.060	5″	500
AHT51ML	Alum. 5" Hangtite Hanger	Mill	0.060	5″	100
AHT5ML	Alum. 5" Hangtite Hanger	Mill	0.060	5″	1000
AHT5CML	Alum. 5" Hangtite Hanger with Clip	Mill	0.060	5″	1000
AHU51ML	Alum. 5" Ultra Hanger without Clip	Mill	0.048	5″	100
AHU5ML	Alum. 5" Ultra Hanger without Clip	Mill	0.048	5″	1000
AHU51CML	Alum. 5" Ultra Hanger with Clip	Mill	0.048	5″	100
AHU5CML	Alum. 5" Ultra Hanger with Clip	Mill	0.048	5″	1000
ABH6ML	Alum. 6" Backless Std. Bar Hanger	Mill	0.060	6-1/8″	750
AHH6ML	Alum. 6" Hook Hanger with Clip	Mill	0.060	6″	250
AHT61ML	Alum. 6" Hangtite Hanger	Mill	0.060	6″	100
AHT6CML	Alum. 6" Hangtite Hanger with Clip	Mill	0.060	6″	1000
AHU61ML	Alum. 6" Ultra Hanger without Clip	Mill	0.048	6″	100
AHU6ML	Alum. 6" Ultra Hanger without Clip	Mill	0.048	6″	1000
AHU61CML	Alum. 6" Ultra Hanger with Clip	Mill	0.048	6″	100
AHU6CML	Alum. 6" Ultra Hanger with Clip	Mill	0.048	6″	800
GBH4ML	Galv. 4" Backless Hanger	Mill	26 ga	4″	100
GBH451ML	Galv. 4-1/2" Backless Hanger	Mill	26 ga	4-1/2″	100
* GLTH45ML	Galv. 4-1/2" Locktype Hanger	Mill	26 ga	4-1/2″	100
GBH51ML	Galv. 5" Hidden Backless Hanger	Mill	26 ga	5″	100
* GLTH5ML	Galv. 5" Locktype Hanger	Mill	26 ga	5″	100
GBH6ML	Galv. 6" Backless Hanger	Mill	26 ga	6″	100
CH5	Copper 5" Hook Hanger	Copper	16 oz	5″	Order by the pc.
CH6	Copper 6" Hook Hanger	Copper	16 oz	5″	Order by the pc.

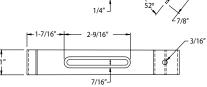
**\*NOTE:** Use Locktype hangers with wing-configured gutters.



ABH6ML







Hangers w/Screws	Part #	art # Description		Nom. Gauge/ Thickness	Piece Length	Pieces/ Box
	AHFSS5ML	Alum. 5" Supreme Hanger w/Screw	Mill	0.060	5″	400
	AQSHH5ML	Alum. 5" Quick Screw Hidden Hanger w/Screw	Mill	0.060	5″	500
	AQSHH6ML	Alum. 6" Quick Screw Hidden Hanger w/Screw	Mill	0.060	6″	300
	AHUTS5CML	Alum. 5" Ultimate Hidden Hanger w/Screw & Clip	Mill	0.061	5″	400
	AHUTS6CML	Alum. 6" Ultimate Hidden Hanger w/Screw & Clip	Mill	0.061	6″	300

## NORANDEX Hangers

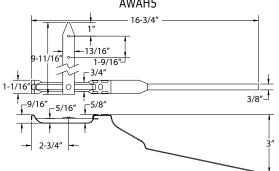
#### LODI PLANT

T-Wedge Hangers	Part #	Description	Colors	Nom. Gauge/ Thickness	Pieces/ Bag	
	ATW44ML	Alum. 5" T-Wedge 4400	Mill	0.070	50	
• 1	ATW45MML	Alum. 5"-6" T-Wedge 4500	Mill	0.070	50	
	CW5	Copper 5" T-Wedge	Copper	16 oz	Order by the Pc.	
	CW6	Copper 6" T-Wedge	Copper	16 oz	Order by the Pc.	
	A T-Wedge can	be adjusted to keep the gutter level at	various fascia board a	ngles.		

ATW44ML ATW45MML

<b>Gutter Wedges</b>	Part #	Description	Colors	Nom. Gauge/ Thickness	Pieces/ Box	
GW5, GW6	GW5	Alum. 5" Gutter Wedge	RB, WH	0.027	100	
	GW6	Alum. 6" Gutter Wedge	RB, WH	0.027	50	
	GW6	Alum. 6" Gutter Wedge	RB, WH	0.027	50	

Wrap Around Hangers	Part #	Description	Colors	Nom. Gauge/ Thickness	Piece Length	Pieces/ Box
	AWAH5WH	Alum. 5" Wrap Around Hanger K	WH	0.060	16-3/4″	100
0 0		AWAH5				



T-Bar Hangers	Part #	Description	Colors	Nom. Gauge/ Thickness	Piece Length	Pieces/ Box
	ATBH5ML	Alum. 5" T-Bar Strap Hanger	Mill	0.060	12-1/2″	100
· · ·	ATBH6WH	Alum. 6" T-Bar Painted Strap Hanger	WH	0.060	6-1/8″	100
in the second se		ATBH5		ATB	H6	
	5-7/8" 3/4" ( 1/4" 15/16" ) 2-5/8" - - - - - - - - - - - - - -	3/16" Wide Slot. 1-7/16" 1/4" Long 1/4" Wide Slot. 7/16" Long 9/16" 9/16"	5/8" 2-1/8" 	- 6-1/8"		Inside Leg 4″ Wide Slot 8″ Long

Hanger Straps	Part #	Description	Colors	Pieces/ Box	
	GHK4ML	Galv. 4" Hanger Strap Plain K	Mill	250	
•	GHK5ML	Galv. 5" Hanger Strap Plain K	Mill	250	
°	GHP5ML	Galv. 5-1/4" Hanger Strap Plain	Mill	250	
	GHK6ML	Galv. 6" Hanger Strap Plain K	Mill	250	
	GHP7ML	Galv. 7-1/4" Hanger Strap Plain	Mill	250	
	GHT7ML	Galv. 7-1/4" Hanger Strap Tile	Mill	250	

#### **ALUMINUM Roofing Accessories Colors:**

COLOR	CODE	COLOR	CODE
ROYAL BROWN	RB	WHITE	WH

# <sup>18</sup> NORANDEX<sup>®</sup> Rainware Accessories

LODI PLANT

Ring Shanks (Spikes)	Part #	Description	Colors	Piece Length	Pieces/ Box	
	AS7WH	Alum. 7" Ring Shank	WH	7″	500	
	AS8WH	Alum. 8" Ring Shank	WH	8″	500	
	GS7WH	Galv. 7" Ring Shank	WH	7″	50	
Ferrules	Part #	Description	Colors	Piece Length	Pieces/ Box	

rrules	Part #	Description	Colors	Piece Length	Pieces/ Box	
	AF5ML	Alum. 5" Ferrule	Mill	5″	500	
	AF6ML	Alum. 6" Ferrule	Mill	6″	500	
	GF5ML	Galv. 5" Ferrule	Mill	5″	500	
~	GF6ML	Galv. 6" Ferrule	Mill	6″	500	

## NORANDEX<sup>®</sup> Round & Half Round Products

LODI PLANT

19

Half Round Gutters	Part #	Description	Colors	Nom. Gauge/ Thickness	Piece Length	Pieces/ Box
	AGUH610	Alum. 6" H/R Gutter Reverse Bead	(Listed Below)	0.027	10′	5
	AGUH610M2	Alum. 6" H/R Gutter Reverse Bead	M2 (Premium Color)	0.027	10'	5
AGUH610	AGUH620	Alum. 6" Reverse Bead 20' Sections	(Listed Below)	0.027	20′	5
	AGUH620M2	Alum. 6" Reverse Bead 20' Sections	M2 (Premium Color)	0.027	20′	5
	Sold in 5-cou	nt cartons only.				
PGUHW520	LGUH610	Glum. 6" Half Round Gutter	Mill	26 ga	10′	5
	Sold in 5-cou	nt cartons only.				
	PGUHW520	Bond. 5" Half Round Gutter	Bond.	26 ga	20′	Order by the pc.

Round Downspouts	Part #	Description	Colors	Nom. Gauge/ Thickness	Piece Length	Pieces/ Box
	ADSR210	Alum. D/S 2" Round Pipe 10'	BU, MB, WH	0.019	10'	5
	ADSR38	Alum. D/S 3" Round Pipe 8'	(Listed Below)	0.019	8′	5
	ADSR310	Alum. D/S 3" Round Pipe 10'	(Listed Below)	0.019	10′	5
	ADSR310M2	Alum. D/S 3" Round Pipe 10'	M2 (Premium Color)	0.019	10'	5
	ADSR310ML	Alum. D/S 3" Round Pipe 10'	Mill	0.019	10′	5
	ADSR410	Alum. D/S 4" Round Pipe 10'	(Listed Below)	0.019	10′	5
	ADSR410M2	Alum. D/S 4" Round Pipe 10'	M2 (Premium Color)	0.019	10'	5
	GDSRP262ML	Galv. D/S 2" Plain Round Pipe 10'	Mill	26 ga	10′	5
	GDSRP263ML	Galv. D/S 3" Plain Round Pipe 10'	Mill	26 ga	10′	5
	GDSRP264ML	Galv. D/S 4" Plain Round Pipe 10'	Mill	26 ga	10'	10
	PDSRP262	Bond. D/S 2" Plain Round Pipe 10'	Bond.	26 ga	10'	10
	PDSRP263	Bond. D/S 3" Plain Round Pipe 10'	Bond.	26 ga	10′	5
	PDSRP264	Bond. D/S 4" Plain Round Pipe 10'	Bond.	26 ga	10′	10
	PDSRP265	Bond. D/S 5" Plain Round Pipe 10'	Bond.	26 ga	10′	10

#### **Rainware & Accessories Aluminum Colors**

COLOR	CODE	COLOR	CODE	COLOR	CODE	COLOR	CODE	COLOR	CODE
ALMOND	AL	BUCKSKIN	BU	COPPER PENNY	CP	ROYAL BROWN	RB	VICTORIAN GREY	VG
BEAVER BROWN	BB	CAMEO	CA	HARBOR GREY	HG	★■ RUSTIC COPPER	M2	WICKER	WI
BLACK	BK	CHARCOAL GREY	CG	MUSKET BROWN	MB	SANDTONE	ST	30 WHITE	WH
BRONZE	ΒZ	CLASSIC CREAM	CC	PEBBLESTONE CL	AY PC	TERRA BRONZE	TB	80 WHITE	80

Stocked half-round colors. Balance of colors available with extended lead-time.

**\****Rustic Copper is a PREMIUM color. NOTE: Rustic Copper (M2) accessories, including miters and end caps, may display paint finish variations due to the metallic painting process, which may affect matching components.* 

### 20 NORANDEX<sup>®</sup> Round & Half Round Products

LODI PLANT

Pieces/

Nom. Gauge/

**Round Elbows** 

Part #	Description	Colors	Thickness	Box
AER345	Alum. 3" Round Elbow 45°	(Listed Below)	0.019	30
AER345M2	Alum. 3" Round Elbow 45°	M2 (Premium Color)	0.019	30
AER3	Alum. 3" Round Elbow 75°	(Listed Below)	0.019	30
AER3WBHV	Alum. 3" Round Elbow 75°	WB/HV	0.019	30
AER3M2	Alum. 3" Round Elbow 75°	M2 (Premium Color)	0.019	30
AER390	Alum. 3" Round Elbow 90°	(Listed Below)	0.019	25
AER4	Alum. 4" Round Elbow 75°	(Listed Below)	0.019	30
AER4M2	Alum. 4" Round Elbow 75°	M2 (Premium Color)	0.019	30
GER245ML	Galv. 2" Round Elbow 45°	Mill	26 ga	20
GER260ML	Galv. 2" Round Elbow 60°	Mill	26 ga	20
GER275ML	Galv. 2" Round Elbow 75°	Mill	26 ga	20
GER290ML	Galv. 2" Round Elbow 90°	Mill	26 ga	20
GER345ML	Galv. 3" Round Elbow 45°	Mill	26 ga	20
GER360ML	Galv. 3" Round Elbow 60°	Mill	26 ga	20
GER375ML	Galv. 3" Round Elbow 75°	Mill	26 ga	20
GER390ML	Galv. 3" Round Elbow 90°	Mill	26 ga	20
GER445ML	Galv. 4" Round Elbow 45°	Mill	26 ga	20
GER460ML	Galv. 4" Round Elbow 60°	Mill	26 ga	20
GER475ML	Galv. 4" Round Elbow 75°	Mill	26 ga	20
GER490ML	Galv. 4" Round Elbow 90°	Mill	26 ga	20
PER345	Bond. 3" Round Elbow 45°	Bond.	26 ga	20
PER375	Bond. 3" Round Elbow 75°	Bond.	26 ga	20
PER390	Bond. 3" Round Elbow 90°	Bond.	26 ga	20
CER3	Copper 3" Round Elbow 75°	Copper	10 oz	Order by the pc.

Rou

nd Offsets	Part #	Description	Colors	Nom. Gauge/ Thickness	Pieces/ Box
	ABO11R3	Alum. (1pc.) 1" Offset 3" Round	(Listed Below)	0.019	20
	ABO12R3	Alum. (1pc.) 2" Offset 3" Round	(Listed Below)	0.019	20
	ABO12R3M2	Alum. (1pc.) 2" Offset 3" Round	M2 (Premium Color)	0.019	20
	ABO13R3	Alum. (1pc.) 3" Offset 3" Round	(Listed Below)	0.019	20
	ABO14R3	Alum. (1pc.) 4" Offset 3" Round	(Listed Below)	0.019	20
	ABO15R3	Alum. (1pc.) 5" Offset 3" Round	(Listed Below)	0.019	20
	ABO16R3	Alum. (1pc.) 6" Offset 3" Round	(Listed Below)	0.019	20
	ABO12R4M2	Alum. (1pc.) 2" Offset 4" Round	M2 (Premium Color)	0.019	20
	ABO14R4M2	Alum. (1pc.) 4" Offset 4" Round	M2 (Premium Color)	0.019	20

#### **Rainware & Accessories Aluminum Colors**

COLOR	CODE	COLOR	CODE	COLOR	CODE	COLOR	CODE	COLOR	CODE
ALMOND	AL	BUCKSKIN	BU	COPPER PENNY	СР	ROYAL BROWN	RB	VICTORIAN GREY	VG
BEAVER BROWN	BB	CAMEO	CA	HARBOR GREY	HG	★■ RUSTIC COPPER	M2	WICKER	WI
BLACK	BK	CHARCOAL GREY	CG	MUSKET BROWN	MB	SANDTONE	ST	30 WHITE	WH
BRONZE	ΒZ	CLASSIC CREAM	CC	PEBBLESTONE CL	AY PC	TERRA BRONZE	TB	80 WHITE	80

Stocked half-round colors. Balance of colors available with extended lead-time.

\*Rustic Copper is a PREMIUM color. NOTE: Rustic Copper (M2) accessories, including miters and end caps, may display paint finish variations due to the metallic painting process, which may affect matching components.

<b>Round Leader Heads</b>	Part #	Description	Colors	Nom. Gauge/ Thickness	Pieces/ Box
	ALHR3	Alum. 3" Round Leader Head - 9 x 7 Opening	AL, BB, HG, HV, LI, TB, VG, WB, WH, WT	0.019	Order by the pc.
	GLHR3ML	Galv. 3" Round Leader Head - 9 x 7 Opening	Mill	26 ga	Order by the pc.

#### **Round Leader Head Aluminum Colors**

COLOR	CODE	COLOR	CODE	COLOR	CODE	COLOR	CODE	COLOR	CODE
ALMOND	AL	HARBOR GREY	HG	LINEN	LI	VICTORIAN GREY	VG	WHITE	WH
BEAVER BROWN	BB	HARVEST BROWN	HV	TERRA BRONZE	TB	WEATHERED BRONZ	ZE WB	WHEAT	WT

## NORANDEX<sup>®</sup> Round & Half Round Products LODI PLANT

21

D/S Bands/Straps	Part #	Description	Colors	Nom. Gauge/ Thickness	Pieces/ Box
	GDSPBR2ML	Galv. 2" Round D/S Strap	Mill	26 ga	100
	GDSPBR3ML	Galv. 3" Round D/S Strap	Mill	26 ga	100
	GDSPBR4ML	Galv. 4" Round D/S Strap	Mill	26 ga	100
	GDSPBR5ML	Galv. 5" Round D/S Strap	Mill	26 ga	100

Round & H/R Outlets	Part #	Description	Colors	Pieces/ Box	
Half	AOROH63ML	Alum 3" Half Round Drop Outlet	*	50	
Round Outlet	GORO2ML	Galv. 2" Round Drop Outlet	Mill	25	
Outlet	GORO3ML	Galv. 3" Round Drop Outlet	Mill	50	
	GOROH3ML	Galv. 3" Half Round Outlet	Mill	50	
	GOROH64	Galv. 4" Round x 6" Half Round Outlet	Mill	50	
Round	GORO25ML	Galv. 2 x 5 Round Drop Outlet	Mill	100	

\*NOTE: Aluminum outlets made with mill or painted finish per manufacturer's discretion.

Round	
Outlet	

Half Round Miters	Part #	Description	Colors	Nom. Gauge/ Thickness	Pieces/ Box
	ABYH6I	Alum. 6" H/R Inside Bay Miter 45°	(Listed Below)	0.027	20
	ABYH6IM2	Alum. 6" H/R Inside Bay Miter 45°	M2 (Premium Color)	0.027	20
	ABYH60	Alum. 6" H/R Outside Bay Miter 45°	(Listed Below)	0.027	20
	ABYH6OM2	Alum. 6" H/R Outside Bay Miter 45°	M2 (Premium Color)	0.027	20
	ASMH6I	Alum. 6" H/R Inside Strip Miter 90°	(Listed Below)	0.027	20
	ASMH6IM2	Alum. 6" H/R Inside Strip Miter 90°	M2 (Premium Color)	0.027	20
	ASMH60	Alum. 6" H/R Outside Strip Miter 90°	(Listed Below)	0.027	20
	ASMH6OM2	Alum. 6" H/R Outside Strip Miter 90°	M2 (Premium Color)	0.027	20
	GBMH6IML	Galv. 6" H/R Inside Box Miter	Mill	26 ga	20
	GBMH6OML	Galv. 6" H/R Outside Box Miter	Mill	26 ga	20
	LSMH6I	Glum. 6" H/R Inside Strip Miter	Mill	26 ga	20
	LSMH60	Glum. 6" H/R Outside Strip Miter	Mill	26 ga	20

Half Round End Caps	Part #	Description	Colors	Nom. Gauge/ Thickness	Pieces/ Box
	AECH6	Alum. 6" Half Round Universal End Cap	*(Listed Below)	0.019	20
	AECH6M2	Alum. 6" Half Round Universal End Cap	M2 (Premium Color)	0.019	20
	GECH5ML	Galv. 5" Half Round Universal End Cap	Mill	26 ga	50
	GECH6ML	Galv. 6" Half Round Universal End Cap	Mill	26 ga	50
	LECH6	Glum. 6" Half Round Universal End Cap	Mill	26 ga	20
	* 11	ale in 11///11/D on 11/D/11// (Llemiset Dresson & 14	( the sum of Bussies	- 5-	

\*Also available in HV/WB or WB/HV (Harvest Brown & Weathered Bronze)

#### **Rainware & Accessories Aluminum Colors**

COLOR	CODE	COLOR	CODE	COLOR	CODE	COLOR	CODE	COLOR	CODE
ALMOND	AL	BUCKSKIN	BU	COPPER PENNY	СР	ROYAL BROWN	RB	VICTORIAN GREY	VG
BEAVER BROWN	BB	CAMEO	CA	HARBOR GREY	HG	★■ RUSTIC COPPER	M2	WICKER	WI
BLACK	BK	CHARCOAL GREY	CG	MUSKET BROWN	MB	SANDTONE	ST	30 WHITE	WH
BRONZE	ΒZ	CLASSIC CREAM	CC	PEBBLESTONE CL	AY PC	TERRA BRONZE	TB	80 WHITE	80

#### Stocked half-round colors. Balance of colors available with extended lead-time.

\*Rustic Copper is a PREMIUM color. NOTE: Rustic Copper (M2) accessories, including miters and end caps, may display paint finish variations due to the metallic painting process, which may affect matching components.

# NORANDEX Round & Half Round Products

LODI PLANT

Half Round	Brackets	Part #	Description	Colors	Nom. Gauge/ Thickness	Pieces/ Box
ACC10H6	AHRFH6	ACC10H6	Alum. 6" H/R Combo Cir/Shk w/Clip Hanger	BZ, MB, WH, 80	0.019	50
ACCIDITO ATINITIO		ACC10H6ML	Alum. 6" H/R Combo Cir/Shk w/Clip Hanger	Mill	0.019	50
		AHRFH6	Alum. 6" H/R Fascia Hanger	BZ, MB, WH	N/A	25
		AHRFH6M2	Alum. 6" H/R Fascia Hanger	M2 (Premium Color)	N/A	25
		GCC10H6	Galvanized 6" HR Combo Cir/Shk w/Clip Han	iger Mill		Order by the pc.
		CCC10H6	Copper 6" H/R Combo Cir/Shk w/Clip Hange	r Copper	16 oz	Order by the pc.
		CHRFH6	Copper 6" H/R Fascia Hanger	Copper	16 oz	25

#### H/R Hidden Hangers



Part #	Description	Colors	Pieces/ Box	
AHHHR6ML	Alum. 6" Half Round Hook Hanger	Mill	100	
AHHSHR6ML	Alum. 6" Half Round Hanger w/Screw	Mill	100	
GHHR6ML	Galv. 6" Half Round Hanger	Mill	Order by the pc.	
SHHHR6ML	Stainless Steel 6" HR Hook Hanger	Mill	100	
*Only for row	area boad half round auttors			

\*Only for reverse bead half round gutters

#### **Rainware & Accessories Aluminum Colors**

COLOR	CODE	COLOR	CODE	COLOR	CODE	COLOR	CODE	COLOR	CODE
BRONZE	BZ	MUSKET BROWN	MB	★■ RUSTIC COPPER	M2	30 WHITE	WH	80 WHITE	80

Stocked half-round colors. Balance of colors available with extended lead-time.

**\*Rustic Copper is a PREMIUM color. NOTE:** Rustic Copper (M2) accessories, including miters and end caps, may display paint finish variations due to the metallic painting process, which may affect matching components.

### NORANDEX<sup>®</sup> Copper Products

#### LODI PLANT

\_\_\_\_\_

\_\_\_\_\_

23

<b>Copper Products</b>	Part #	Description	Nom. Gauge	Pieces/ Box
	CSC21178	Copper 11-7/8" Coil	16 oz	Order by the lb.
	CSC215	Copper 15" Coil	16 oz	Order by the lb.
	CGUH520	Copper 5" x 20' Half Round Gutter	16 oz	5
	CGUH620	Copper 6" x 20' Half Round Gutter	16 oz	5
	CDS2310	Copper 2 x 3 Corrugated Downspout 10'	10 oz	Order by the pc.
Copper Half Round Gutter	CDS3410	Copper 3 x 4 Corrugated Downspout 10'	10 oz	Order by the pc.
	CDSR310	Copper 3" x 10' Smooth Round Downspout	10 oz	Order by the pc.
	CDSR410	Copper 4" x 10' Smooth Round Downspout	10 oz	Order by the pc.
and the second	CAE23	Copper 2 x 3 A Corrugated Elbow	10 oz	Order by the pc.
10 25	CBE23	Copper 2 x 3 B Corrugated Elbow	10 oz	Order by the pc.
	CAE34	Copper 3 x 4 A Corrugated Elbow	10 oz	Order by the pc.
	CBE34	Copper 3 x 4 B Corrugated Elbow	10 oz	Order by the pc.
Copper Round Downspout	CER3	Copper 3" x 10' Smooth Round Elbow 75°	10 oz	Order by the pc.
	CER4	Copper 4" x 10' Smooth Round Elbow 75°	10 oz	Order by the pc.
	CER330	Copper 3" Round Elbow 30°	10 oz	Order by the pc.
	CER430	Copper 4" Round Elbow 30°	10 oz	Order by the pc.
	CB01223A	Copper 2 x 3 - 2" A Offset	10 oz	Order by the pc.
MA K	CB01323A	Copper 2 x 3 - 3" A Offset	10 oz	Order by the pc.
	CB01423A	Copper 2 x 3 - 4" A Offset	10 oz	Order by the pc.
	CB01134A	Copper 3 x 4 - 1" A Offset	10 oz	Order by the pc.
Copper Round Elbow	CB01234A	Copper 3 x 4 - 2" A Offset	10 oz	Order by the pc.
	CB01334A	Copper 3 x 4 - 3" A Offset	10 oz	Order by the pc.
	CB01434A	Copper 3 x 4 - 4" A Offset	10 oz	Order by the pc.
	CB01634A	Copper 3 x 4 - 6" A Offset	10 oz	Order by the pc.
Half David Field Car	CCH3	Copper 3" Conductor Head	16 oz	Order by the pc.
Half Round End Cap	CORE23	Copper 2 x 3 Rectangle Outlet	16 oz	Order by the pc.
	CORE34	Copper 3 x 4 Rectangle Outlet	16 oz	Order by the pc.
	COROH63	Copper 3" Round x 6" Half Round Outlet	10 oz	Order by the pc.
	COROH64	Copper 4" Round x 6" Half Round Outlet	10 oz	Order by the pc.
	CDSCP23	Copper 2 x 3 Downspout Clip	16 oz	Order by the pc.
	CDSPB34	Copper 3 x 4 Leader Strap (DS Band)	16 oz	Order by the pc.
	CBM5I	Copper 5" Inside Box Miter	16 oz	Order by the pc.
	CBM50	Copper 5" Outside Box Miter	16 oz	Order by the pc.
	CBM6I	Copper 6" Inside Box Miter	16 oz	Order by the pc.
	CBM60	Copper 6" Outside Box Miter	16 oz	Order by the pc.
	CBY5I	Copper 5" Inside Bay Miter	16 oz	Order by the pc.
	CBY50	Copper 5" Outside Bay Miter	16 oz	Order by the pc.
	CBY6I	Copper 6" Inside Bay Miter	16 oz	Order by the pc.
	CBY60	Copper 6" Outside Bay Miter	16 oz	Order by the pc.
	CSM5I	Copper 5" Inside Strip Miter	16 oz	Order by the pc.
	CSM50	Copper 5" Outside Strip Miter	16 oz	Order by the pc.
	CSM6I	Copper 6" Inside Strip Miter	16 oz	Order by the pc.
	CSM60	Copper 6" Outside Strip Miter	16 oz	Order by the pc.
	CSMH6I	Copper 6" Inside Half Round Strip Miter	16 oz	Order by the pc.
	CSMH60	Copper 6" Outside Half Round Strip Miter	16 oz	Order by the pc.
	CEC5L	Copper 5" Left End Cap	10 oz	Order by the pc.
	CEC5R	Copper 5" Right End Cap	10 oz	Order by the pc.
	CEC6L	Copper 6" Left End Cap	10 oz	Order by the pc.
	CEC6R	Copper 6" Right End Cap	10 oz	Order by the pc.
	CECH6	Copper 6" Half Round Universal End Cap	26 ga	Order by the pc.
	CH5	Copper 5" Hook Hanger	16 oz	Order by the pc.
	CH6	Copper 6" Hook Hanger	16 oz	Order by the pc.
	CW5	Copper 5" Wedge	16 oz	Order by the pc.
	CW6	Copper 6" Wedge	16 oz	Order by the pc.
		Copper 6" Half Round Combo Cir/Shk w/Clip Hanger		Order by the pc.
	CHRFH6	Copper 6" Half Round Fascia Hanger	16 oz	



#### Copper Round Dowr





NORANDEX<sup>™</sup> PRODUCT CATALOG

### 24 NORANDEX<sup>®</sup> Drain Guard & Gutter Protection LODI PLANT



Drain G	luard
---------	-------

Part #

Rectangular style, wall-mount with removable basket.

Description

ALDG23	Alum. 2 x 3 Drain Guard	WH, BR	25	375	
ALDG34WH	Alum. 3 x 4 Drain Guard	WH	25	375	

Colors

Pieces/ Box

Thickness

Pieces/ Pallet

Piece


Length

Pieces

Box


Feet/

Boy



**Drain Guard** 





### NX Lock Small Hole



#### NX Lock Reg. Hole



## NX Step Down

#### Nom. Gauge/ Part # Description Color NX Premium Stainless Steel Micro Mesh

The ultimate in gutter protection! This tightly woven, heavy gauge stainless steel micro mesh gutter guard, with its corrosion-resistant properties, is a significant debris deterrent. It installs easily under the shingles and fastens to the front gutter hem with provided screws, while selfadjusting to various roof pitches.

ALGP5SPML	5" Premium SS Micro Mesh	Mill	14 ga	4′	25	100′
ALGP6SPML	6" Premium SS Micro Mesh	Mill	14 ga	4′	25	100′
ALMMMI56ML	Stainless Steel Mesh Inside Corner 5/6"	Mill	14 ga	-	3	-

#### NX Drop-In

The front attachment provides a firm hold to the front of the gutter and has a wide mounting flange for a permanent install. The mill finish aluminum screen is micro crimped for enhanced durability.

ALGP5DIML	Aluminum 5" Drop-In	Mill	0.025	4′	50	200′
ALGP6DIML	Aluminum 6" Drop-In	Mill	0.025	4′	50	200′

#### NX Lock Small Hole

The small hole screen system installs quickly without disturbing the shingles with its front and back snap lock system.

GGP5LSHBK	Galvanized 5" Lock Small Hole	BK	28 ga	4′	25	100′
GGP6LSHBK	Galvanized 6" Lock Small Hole	BK	28 ga	4′	25	100'
GGP7LSHBK	Galvanized 7" Lock Small Hole	BK	28 ga	4′	25	100′

#### NX Lock Regular Hole

The regular hole screen system installs quickly without disturbing the shingles with its front and back snap lock system.

GGP5LRHBK Galvanized 5" Lock Regular Ho	e BK	28 ga	4′	25	100′
GGP6LRHBK Galvanized 6" Lock Regular Ho	e BK	28 ga	4′	25	100′

#### NX Step Down

The small hole screen incorporates a raised snap-in system in the back of the gutter to seal off the void between the shingles and the screen. Step Down installs quickly without the use of screws or disturbing the shingles.

GGP5SDBK	Galvanized 5" Step Down	BK	28 ga	4′	25	100′
GGP6SDBK	Galvanized 6" Step Down	BK	28 ga	4′	25	100′

#### **Gutter Screen System Color:**

COLOR	CODE	COLOR	CODE
BLACK	BK	MILL	ML

## NORANDEX<sup>®</sup> Gutter Protection

#### Screen Systems (cont.) Part #

NX Deluxe Half Round

NX Premium Lock

Description

The tiny holes keeps out small debris, while allowing water to flow through the screen. Two stiffening beads run down the center of the screen for added strength. Installation is quick and easy without disturbing the shingles. The screen locks into place with a raised back and front-tiered mounting system.

Color

Nom. Gauge/ Thickness

ALGP5PLBK	Aluminum 5" Premium Lock (screen tiny holes)	BK	0.032	4′	25	100′
ALGP6PLBK	Aluminum 6" Premium Lock (screen tiny holes)	BK	0.032	4′	25	100′

#### NX Deluxe Half Round

Spring tension design holds this gutter screen in place. Snaps in and out of half round gutters for easy cleaning. 28 gauge steel stands tough under a full load of wet leaves without collapsing. Installs with a slope toward the front to help debris slide off.

GLGEZ6DH	Galvanized 6.5" Deluxe Half Round	ВК	28 ga	4′	25	100′

Perforated & Dome	Part #	Description	Colors	Nom. Gauge/ Thickness	Piece Length	Pieces/ Box	Feet/ Box



#### NX Smooth Flow

The perforated cover installs easily without disturbing the shingles. Product is factory notched for easy overlapping. Dual center ribbed bends provide extra rigidity against expansion and contraction. Six 50-count bags of #6 hex head 3/8 stainless steel painted screws are included.

ALGP5SF	Alum. 5" Smooth Flow	BK, WH, ML	.019	6′	40	240′
ALGP6SF	Alum. 6" Smooth Flow	BK, WH, ML	.019	6′	40	240′





#### NX Master Flow

The snap in perforated panels are installed without disturbing the shingles and without the use of screws. The patented curved back portion keeps the contoured front mounting system in place, provides a gentle transition of rainwater on to the panel, blocks debris from depositing in the back of the gutter, and is not obstructed by screw hangers.

-		•	-				
ALGP5MFBK	Alum. 5" Master Flow		BK	.019	4′	25	100′
ALGP6MFBK	Alum. 6" Master Flow		BK	.019	4′	25	100′

#### NX Snap-In Dome Cover

This unique solid dome cover is designed for maximum debris load and is one of the easiest dome cover systems to install. The dome cover snaps in without the use of brackets or screws and doesn't disturb the shingles. Snap-In Dome is available in several colors to enhance the curb appeal of your home by blending in with the roof line.

ALGP5SD	Alum. 5" Snap-In Dome	BK, RB, TB, WH	.028	4′	14	56′
ALGP6SD	Alum. 6" Snap-In Dome	BK, RB, TB, WH	.028	4′	14	56′

#### Gutter Protection Colors:

COLOR	CODE	COLOR	CODE	COLOR	CODE	COLOR	CODE	COLOR	CODE
BLACK	BK	ROYAL BROWN	RB	TERRA BRONZE	ТВ	WHITE		MILL	ML

LODI PLANT

Feet/

Box

Pieces/

Box

Piece

Length



### **Gutter Protection**

#### LODI PLANT

<b>Gutter Protection</b>	Part #	Description	Colors	Nom. Gauge/ Thickness	Piece Length	Pieces/ Box
	Gutter P	Protection				
	ALGLFH55	Alum. 5"/6" Perforated High-Flow Gutter Cover with Screws 4'	BK, DB, WH	0.024	4′	25
	ALGLFS5	Alumi. 5"/6" Standard Solid Gutter Cover with Screws 4'	BK, DB, WH	0.024	4′	25
	ALGRX5	Alum. 5" Drop-In Cover 6'	DB, WH	0.019	6′	50
	ALGRX6	Alum. 6" Drop-In Cover 6'	DB, WH	0.019	6′	50
	ALGP5CS	Aluminum 5" Clean Sweep 7-1/2'	BK, WH	0.019	7-1/2′	40
	ALGP6CS	Aluminum 6" Clean Sweep 7-1/2'	BK, WH	0.019	7-1/2′	40



ALGLFH55 Perforated High-Flow



ALGLFS5 Solid






ALGRX5 Drop-In

ALGP5CSWH Clean Sweep

#### **Gutter Protection Accessories**

ALGLFM5	Alum. Miters (set - 1 Left & 1 Right)	BK, DB, WH	0.024		10
ALGLFE5R	Alum. End Caps (Right)	BK, DB, WH	0.024	5″	25
ALGLFE5L	Alum. End Caps (Left)	BK, DB, WH	0.024	5″	25



ALGLFM5 Miters



ALGLFE5 R/L End Caps

#### **Gutter Protection Colors:**

COLOR	CODE	COLOR	CODE	COLOR	CODE
BLACK	ВК	DARK BRONZE	DB	30 WHITE	WH

### Soffit, F-Channel, & J-Channel

LODI PLANT

12" Hidden Vent Soffit	Part #	Description	Colors	Nom. Gauge/ Thickness	Piece Length	Pieces/ Box	Boxes/ Pallet	Pieces/ Pallet
	AST12HV	Alum. 12" Hidden Vent Soffit	BK, WH	0.019	12′	16	24	384
	<b>NOTE:</b> Require	s $1/2"$ J- or F-Channel for installation. 13-7/16" Painted Side						

<b>F-Channel</b>	Part #	Description	Colors	Nom. Gauge/ Thickness	Piece Length	Pieces/ Box	Boxes/ Pallet	Pieces/ Pallet
	AF12	Alum. 1/2" F-Channel	BK, WH	0.019	12′	25	24	600
	1-7/16″	$ \begin{array}{c c}  & -1' - \\  & -1' - \\  & -1' - \\  & -1/2'' \\  & 1/2'' \\  & 1/2'' \\  & 1 - 1/8'' \\  & - \\ \end{array} $						

J-Channel	Part #	Description	Colors	Nom. Gauge/ Thickness	Piece Length	Pieces/ Box	Boxes/ Pallet	Pieces/ Pallet
	AJ12 AJ + 1/2"	Alum. 1/2" J-Channel	ВК, WH	0.019	12'	25	24	600
	+  -	3/4"						

#### ALUMINUM Roofing Accessories Colors:

COLOR	CODE	COLOR	CODE
BLACK	BK	WHITE	WH



### ALUMINUM LIMITED LIFETIME WARRANTY GUTTER SYSTEM PRODUCTS

Norandex manufactures Aluminum Gutter Coil and Gutter System Products in accordance with high standards and tight quality controls. The aluminum products will not rust, burn, support combustion, split, or crack due to cold weather.

#### BUY NORANDEX GUTTER SYSTEM PRODUCTS WITH CONFIDENCE Knowing that:

- Norandex Aluminum Gutter System products carry a Limited Lifetime Warranty.
- Material and Labor is covered.
- Transferable at no charge.
- · Doesn't require registration.

#### WHAT DOES THIS WARRANTY COVER?

Norandex warrants to the owner of the property at the time the products were installed, that the products are free from defects in material and workmanship in the course of manufacture, and that the finish on the products will not chip, peel, flake, or blister under conditions of ordinary wear if installed according to local building codes and industry specifications. This warranty is limited to the terms and conditions, exclusions and limitations, requirements and legal rights stated in this warranty.

#### HOW LONG DOES THE COVERAGE LAST?

If the property is individually owned, this Limited Lifetime Warranty lasts for the life of the property on which the products were originally applied for as long as the individual owns the property. If the property is not individually owned (e.g., corporation, condominium, cooperative housing arrangement, unincorporated association, school, church, government or public entity, etc.), the warranty period will be 50-years from the date of original installation of the products on the property, prorated as outlined in the Warranty Coverage Schedule contained within. This Limited Lifetime Warranty may be transferred with the property. However, upon the transfer, the warranty period will be no more than 50-years from the date of original installation of the products on the property, prorated in accordance with the Warranty Coverage Schedule contained within.

#### WHAT WILL NORANDEX DO?

Property owner must notify Norandex in accordance with the notice requirements outlined below to validate the complaint. In the event Norandex is denied access for an inspection, this warranty is null and void. Upon the notification and validation, Norandex will undertake the following: Norandex will repair, replace, or refund the purchase price of the defective portion of Norandex product that blisters, cracks, crazes, flakes, peels, or weathers unevenly due to a defect in the manufacturing process. Norandex obligations under this warranty will in no event exceed the purchase price of the originally installed products found to be warrantable and the cost of the labor involved in the original installation of such defective products. Any additional costs and expenses beyond these amounts are the property owner's responsibility. Norandex Will not pay or be responsible for any costs associated with anything else affixed to the Norandex Metals product.

In the event of repair, replacement, or refinishing, the warranty will extend only for the time remaining under the original warranty. Norandex will determine the reasonable labor costs to repair, repaint, or replace product under this warranty.

#### WHAT IS NOT COVERED UNDER THE WARRANTY?

This warranty does not cover damage of any kind resulting from:

- Uninstalled product that is stored in situations where standing water is covering the surface for a prolonged period of times.
- Buckling or rippling of gutters.

- Faulty or improper contractor fabrication or installation, including "oil canning", waving, buckling, or other distortions.
- Installation of product in direct contact with dissimilar materials or salt spray.
- Cracking or crazing of the paint surface due to field forming of products in cold temperatures.
- Changes in surface color resulting from chalking, fading, soiling, tree sap, or staining.
   Exposure to the elements may cause these changes over time; the degree to which weathering occurs will vary depending on air quality, the building's location, and other local conditions over which Norandex has no control.
- Accidental damage.
- Settlement.
  - Structural shrinkage or distortion of the property structure.
  - Fire.
  - Lightning, hurricane, tornado, windstorm, earthquake, hail, ice damage or other acts of God.
- Harmful chemicals including harmful cleaning compounds, herbicides, fertilizers, and pesticides.
- · Fumes, volcanic smog, or vapors within 30-miles of volcano.
- Surface deterioration due to air pollution, use for animal confinement structures, or within a mile of seacoast and other bodies of saltwater.
- Misuse or abuse. Use of high pressure sprayers will void warranty.
- Vandalism;
- · Airborne stains, mold and mildew accumulation.
- Tiger striping or atmospheric soil accumulation is a naturally occurring phenomenon that is not covered under the finish warranty.
- Failure of original or subsequent property owners to provide reasonable and necessary maintenance of the products (see "Care & Maintenance Instructions").
- · Impact of foreign objects.
- Warping or distortion due to exposure to excessive heat sources (e.g., barbecue grills), or exposure to unusual or excessive reflective heat sources (e.g., window reflection).
- Products that have been painted, reinstalled, or whose surface has been altered in any way will void the paint finish warranty.
- · Any other causes beyond Norandex reasonable control.

#### **OTHER LIMITATIONS**

- This warranty covers only genuine Norandex Aluminum Gutter Coil and Gutter System products. It is the responsibility of the property owner to verify that the Gutter System products installed are Norandex products. Norandex products are warranted in the continental United States, Hawaii, and Alaska.
- Gutter Coil is designed and intended for Gutter System applications and should not be used as roofing material or metal dome gutter protection due to esthetic reasons.
- Due to normal weathering, replacement products may differ in gloss and color from products originally installed on the property.
- 4. Norandex reserve the right to discontinue or change any design or color of any products, at any time, and without notice or liability. If products of the type originally installed are no longer available, Norandex may substitute another product determined to be of comparable quality and price.

Continued on next page ->

#### ACM Customer Service

*MW / NE - 877-279-5096* 

**SE** - 800-749-4067

**SW** - 800-357-7523



limited

warrant

29



### ALUMINUM LIMITED LIFETIME WARRANTY SIDING ACCESSORIES

Norandex manufactures Aluminum Siding Accessories which include Trim Coil, Soffit, Fascia, Soffit Channels, Drip Cap, and Z-Flashings, in accordance with high standards and tight quality controls. The aluminum products will not rust, burn, support combustion, split, or crack due to cold weather.

### BUY NORANDEX ALUMINUM SIDING ACCESSORIES WITH CONFIDENCE KNOWING THAT:

- · Norandex aluminum siding accessories carry a Limited Lifetime Warranty.
- Material and Labor is covered.
- Transferable at no charge.
- Doesn't require registration.

#### WHAT DOES THIS WARRANTY COVER?

Norandex warrants to the owner of the property at the time the products were installed, that the products are free from defects in material and workmanship in the course of manufacture, and that the finish on the products will not chip, peel, flake, or blister under conditions of ordinary wear if installed according to local building codes and industry specifications. This warranty is limited to the terms and conditions, exclusions and limitations, requirements, and legal rights stated in this warranty.

#### HOW LONG DOES THE COVERAGE LAST?

If the property is individually owned, this Limited Lifetime Warranty lasts for the life of the property on which the products were originally applied for as long as the individual owns the property. If the property is not individually owned (e.g., corporation, condominium, cooperative housing arrangement, unincorporated association, school, church, government or public entity, etc.), the warranty period will be 50-years from the date of original installation of the products on the property, prorated as outlined in the Warranty Coverage Schedule contained within. This Limited Lifetime Warranty may be transferred with the property. However, upon the transfer, the warranty period will be no more than 50-years from the date of original installation of the products on the property, prorated in accordance with the Warranty Coverage Schedule contained within.

#### WHAT WILL NORANDEX DO?

Property owner must notify Norandex in accordance with the notice requirements outlined below to validate the complaint. In the event Norandex is denied access for an inspection, this warranty is null and void. Upon the notification and validation, Norandex will undertake the following: Norandex will repair, replace, or refund the purchase price of the defective portion of Norandex product that blisters, cracks, crazes, flakes, peels, or weathers unevenly due to a defect in the manufacturing process. Norandex obligations under this warranty will in no event exceed the purchase price of the original installed products found to be warrantable and the cost of the labor involved in the original installation of such defective products. Any additional costs and expenses beyond these amounts are the property owner's responsibility. Norandex will not pay or be responsible for any costs associated with anything else affixed to the Norandex product.

In the event of repair, replacement, or refinishing, the warranty will extend only for the time remaining under the original warranty. Norandex will determine the reasonable labor costs to repair, repaint, or replace product under this warranty.

#### WHAT IS NOT COVERED UNDER THE WARRANTY?

This warranty does not cover damage of any kind resulting from:

 Uninstalled product that is stored in situations where standing water is covering the surface for a prolonged period of times.

- Faulty or improper contractor fabrication or installation, including waving, buckling, or other distortions.
- Installation of product in direct contact with dissimilar materials or salt spray.
- Cracking or crazing of the paint surface due to field forming of products in cold temperatures.
- Changes in surface color resulting from chalking, fading, soiling, tree sap, or staining. Exposure to the elements may cause these changes over time; the degree to which weathering occurs will vary depending on air quality, the building's location, and other local conditions over which Norandex has no control.
- Accidental damage.

•

- Settlement.Structural shrinkage or distortion of the property structure.
  - Fire.
- Lightning, hurricane, tornado, windstorm, earthquake, hail, ice damage or other acts of God.
- Harmful chemicals including harmful cleaning compounds, herbicides, fertilizers, and pesticides.
- Fumes, volcanic smog, or vapors within 30-miles of volcano.
- Surface deterioration due to air pollution, use for animal confinement structures, or within a mile of seacoast and other bodies of saltwater.
- Misuse or abuse. Use of high pressure sprayers will void warranty.
- Vandalism
- · Airborne stains, mold and mildew accumulation.
- Tiger striping or atmospheric soil accumulation is a naturally occurring phenomenon that is not covered under the finish warranty.
- Failure of original or subsequent property owners to provide reasonable and necessary maintenance of the products (see "Care & Maintenance Instructions").
- · Impact of foreign objects.
- Warping or distortion due to exposure to excessive heat sources (e.g., barbecue grills), or exposure to unusual or excessive reflective heat sources (e.g., window reflection).
- Products that have been painted, reinstalled, or whose surface has been altered in any way will void the paint finish warranty.
- · Any other causes beyond Norandex reasonable control.

#### **OTHER LIMITATIONS**

- This warranty covers only genuine Norandex aluminum siding accessories. It is the responsibility of the property owner to verify that the siding accessories installed are Norandex products. Norandex products are warranted in the continental United States, Hawaii, and Alaska.
- Oil canning is a natural occurring phenomenon on the surface of soffit panels and is associated with the milling of thinner gauge Aluminum. Norandex guarantees these spans with specific thickness to be free of oil canning:
  - .012 2-Foot Spans
  - .019 6-Foot Spans
- Due to normal weathering, replacement products may differ in gloss and color from products originally installed on the property.
- 4. Norandex reserve the right to discontinue or change any design or color of any products, at any time, and without notice or liability. If products of the type originally installed are no longer available, Norandex may substitute another product determined to be of comparable quality and price.

Continued on next page →

### ACM Customer Service

*MW / NE - 877-279-5096* 

**SE** - 800-749-4067

SW - 800-357-7523

W - 877-213-5962

NORANDEX™ PRODUCT CATALOG

limited

WARRANT`



### STEEL LIMITED LIFETIME WARRANTY GUTTER SYSTEM PRODUCTS

Norandex manufactures Steel Gutter System Products including gutter coil in accordance with high standards and tight quality controls. The products will not burn, support combustion, or split, or crack due to cold weather because they are made of steel.

### BUY NORANDEX STEEL GUTTER SYSTEM PRODUCTS WITH CONFIDENCE KNOWING THAT:

- Norandex Steel Gutter System products carry a Limited Lifetime Warranty.
- Material and Labor is covered.
- · Doesn't require registration.

#### WHAT DOES THIS WARRANTY COVER?

Norandex warrants to the owner of the property at the time the products were installed, that the products are free from defects in material and workmanship in the course of manufacture, and that the finish on the products will not chip, peel, flake, or blister under conditions of ordinary wear if installed according to local building codes and industry specifications. This warranty excludes any areas of the material that are within 3/4" of any edge that has been cut subsequent to the application of the paint to the substrate. This warranty is limited to the terms and conditions, exclusions and limitations, requirements, and legal rights stated in this warranty.

#### HOW LONG DOES THE COVERAGE LAST?

If the property is individually owned, this Limited Lifetime Warranty lasts for the life of the property on which the products were originally applied for as long as the individual owns the property. If not individually owned (e.g., corporation, condominium, cooperative housing arrangement, unincorporated association, school, church, government or public entity, etc.), the warranty period will be 50-years from the date of original installation of the products on the property, prorated as outlined in the Warranty Coverage Schedule contained within. This Limited Lifetime Warranty is limited to the original owner. Coverage will be 100% for 10-years after the installation and prorated after that period. See Warranty Coverage Schedule section for details of prorated coverage.

#### WHAT WILL NORANDEX DO?

Property owner must notify Norandex in accordance with the notice requirements outlined below to validate the complaint. In the event the manufacturer is denied access for an inspection, this warranty is null and void. Upon the notification and validation, Norandex will undertake the following: Norandex will repair, replace, or refund the purchase price of the defective portion of the product that blisters, cracks, crazes, flakes, peels, or weathers unevenly due to a defect in the manufacturing process. Norandex obligations under this warranty will in no event exceed the purchase price of the originally installed products found to be warrantable and the cost of the labor involved in the original installation of such defective products. Any additional costs and expenses beyond these amounts are the property owner's responsibility. Norandex will not pay or be responsible for any costs associated with anything else affixed to the Norandex product.

In the event of repair, replacement, or refinishing, the warranty will extend only for the time remaining under the original warranty. Norandex will determine the reasonable labor costs to repair, repaint, or replace product under this warranty.

#### WHAT IS NOT COVERED UNDER THE WARRANTY?

This warranty does not cover damage of any kind resulting from:

- Product that is stored in situations where standing water is covering the surface for prolonged period of time.
- Faulty or improper installation, including "oil canning", waving, buckling, or other distortions.
- Installation of Norandex product in direct contact with dissimilar materials, salt spray, and cedar shake roofing.
- Cracking or crazing of the Product's paint surface due to field forming of products in cold temperatures; or material that has bends less than 2T for a sheet thickness of 0.0299" and thinner and bends less than 4T for a sheet thickness of 0.0300" and thicker.
- Changes in surface color resulting from chalking, fading, soiling, tree sap, or staining.
   Exposure to the elements may cause these changes over time; the degree to which weathering occurs will vary depending on air quality, the building's location, and other local conditions over which Norandex has no control.
- Accidental damage.
- Settlement.
- Structural shrinkage or distortion of the property structure.
- Fire.
- Lightning, hurricane, tornado, windstorm, earthquake, hail, ice damage or other acts of God.
- Harmful chemicals including harmful cleaning compounds, herbicides, fertilizers, and pesticides.
- Fumes, volcanic smog, or vapors within 30-miles of volcano.
- Surface deterioration due to air pollution, use for animal confinement structures, or within 1-mile of seacoast and other bodies of saltwater.
- · Misuse or abuse. Use of high pressure sprayers will void warranty.
- Vandalism.
- · Airborne stains, mold and mildew accumulation.
- Tiger striping or atmospheric soil accumulation is a naturally occurring phenomenon that is not covered under the finish warranty.
- Failure of original property owner to provide reasonable and necessary maintenance of the products (see "Care & Maintenance Instructions").
- Impact of foreign objects.
- Warping or distortion due to exposure to excessive heat sources (e.g., barbecue grills) or exposure to unusual or excessive reflective heat sources (e.g., window reflection).
- Products that have been painted, reinstalled, or whose surface has been altered in any way will void the paint finish warranty.
- · Any other causes beyond Norandex reasonable control.

Continued on next page  $\rightarrow$ 

 ACM Customer Service

 MW / NE - 877-279-5096
 SE - 800-749-4067
 SW - 800-357-7523

W - 877-213-5962




LODI PLANT



-----

LODI PLANT



### West Coast Rainware Colors

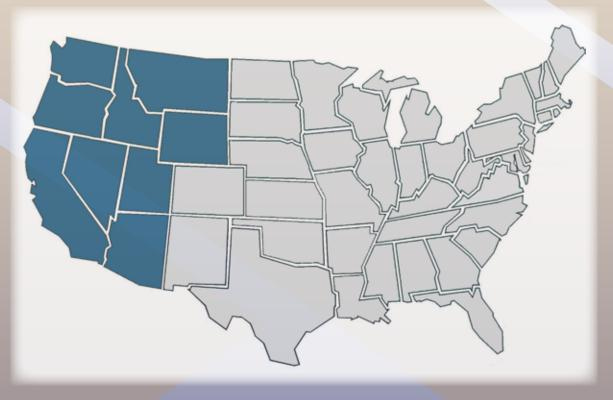


**Coil Coatings** 

change when viewed at different angles or in sunlight.

Desert Mauve - DM





Lodi Plant Serves West Coast Regions